### FINDLAY CITY COUNCIL MEETING AGENDA - revised

REGULAR SESSION

**JUNE 15, 2021** 

**COUNCIL CHAMBERS** 

**ROLL CALL OF 2020-2021 COUNCILMEMBERS** 

PLEDGE OF ALLEGIANCE/MOMENT OF SILENCE

ACCEPTANCE/CHANGES TO PREVIOUS CITY COUNCIL MEETING MINUTES:

Acceptance or changes to the June 1, 2021 Regular Session City Council meeting minutes.

ADD-ON/REPLACEMENT/REMOVAL FROM THE AGENDA: none

PROCLAMATIONS: none

**RECOGNITION/RETIREMENT RESOLUTIONS:** none

**ORAL COMMUNICATIONS:** none

PETITIONS: none

WRITTEN COMMUNICATIONS: none

#### REPORTS OF MUNICIPAL OFFICERS AND MUNICIPAL DEPARTMENTS:

Officer/Shareholders Disclosure Form from the Ohio Department of Commerce Division of Liquor Control for Findlay Leon Incorporated dba Cancun Restaurants, located at 1600 Broad Avenue, Findlay, Ohio for a D5I and D6 liquor permits. This requires a vote of Council.

Robert K. Ring, Chief of Police – Findlay Leon Incorporated dba Cancun Restaurants, located at 1600 Broad Avenue, Findlay, Ohio. A check of the records shows no criminal record on the following:

Antonio Leon

Nestor E. Delgado Torres Juan J. Delgado Torres

City Income Tax Monthly Collection Report - May 2021.

Findlay Fire Department Activities Report – May 2021.

Findlay Municipal Court Activities Report - May 2021.

### City Engineer Kalb – Airport North Apron Rehab Project No. 35210500, FAA Airport Improvements Program (AIP-30) Design Grant

The Federal Aviation Administration (FAA) has awarded the City a grant in the amount of eighty-nine thousand forty-six dollars (\$89,046.00) for this project which will cover one hundred percent (100%) of the design cost for the North Apron Rehab project that was included in the 2021 Capital Improvement Plan. In order to accept the grant funds, legislation will need to be completed prior to the agreement deadline of June 25, 2021 to allow the Service-Safety Director to apply for the FAA AIP-30 grant and enter into a grant agreement with the Federal Aviation Administration. Legislation to allow the Service-Safety Director to apply for funding from the Federal Aviation Administration Airport Improvements Program (AIP-30) and enter into a grant agreement with the Federal Aviation Administration (FAA) is requested. Ordinance No. 2021-053 was created.

#### City Engineer Kalb - Project No. 35210500 Airport North Apron Rehab, FAA AIP-30 Design Grant

The Federal Aviation Administration has awarded the City a grant in the amount of eighty-nine thousand forty-six dollars (\$89,046.00) for the design portion of this project. The awarded grant funds will cover one hundred percent (100%) of the design costs of the North Apron Rehab project. Legislation to allow the Service-Safety Director to apply for the grant and to enter into the FAA AIP-30 grant agreement, as well as appropriate funds is requested. Ordinance No. 2021-053 was created.

FROM: FAA AIP-30 Grant \$ 89,046.00

TO: Airport North Apron Rehab (AIP-30) #35210500 \$ 89,046.00

### City Engineer Kalb - Project No. 35711300 East and E. Main Cross Waterline

The City will be raising the intersection of East Main Cross, East Street and Martin Luther King Parkway as part of the MLK Parkway project. Due to the scale of the project and the amount of traffic that uses the intersection on a daily basis, the City would like to replace the waterline within the project footprint while the intersection is under construction. Fifty thousand dollars (\$50,000.00) was originally appropriated to the East and East Main Cross waterline project to reroute the existing waterline out of a storm manhole, but after investigating the condition of the existing waterline within the project limits, it was determined the existing waterline would likely be up for a replacement within the next five to seven (5-7) years. A quote from the contractor to replace the waterline within the footprint from a set of plans that was provided by the City's Engineering Department has been received. The placement of new gate valves and the alignment of the new waterline will allow the City to run in all directions without the need to shut down the intersection for any future projects. In order to install and replace the waterline within the footprint of the MLK Parkway project, an additional appropriation of one hundred thirty-five thousand dollars (\$135,000.00) is needed to cover the additional cost. Legislation to appropriate and transfer funds is requested. Ordinance No. 2021-054 was created.

TO: Water Fund \$135,000.00

FROM: East and E. Main Cross Waterline #35711300 \$ 135,000.00

#### Mayor Muryn - Income Tax Administrator appointment

Mayor Muryn is appointing Mary Price to the position of Income Tax Administrator for the City of Findlay Income Tax Department effective June 16, 2021. Ms. Price has been serving as Interim Income Tax Administrator since April 5, 2021 and has performed at a very high level. She has prior experience in the Income Tax Department as a Tax Administrator Agent and has previous management experience. Ms. Price, along with three (3) other qualified candidates interviewed for the position of Income Tax Administrator in late May 2021 in which the interview panel agreed that Ms. Price was the top candidate for the role. This appointment will position the Income Tax Department to continue providing the excellent service that the community members expect and deserve. This requires Council's confirmation.

Findlay Police Department Activities Report - May 2021.

#### A set of summary financial reports for the prior month follows including:

- Summary of Year-To-Date Information as of May 31, 2021
- Financial Snapshot for General Fund as of May 31, 2021
- Open Projects Report as of May 31, 2021
- Cash & Investments as of May 31, 2021

City Planning Commission minutes - May 13, 2021.

#### City Engineer Kalb - Project No. 35611900 CSO 8004 Flap Gate Rehab

In 2018, flap gates were installed on four (4) combined sewer overflows throughout the City of Findlay. The flap gates on CSO 8004 have ripped off of the existing concrete headwall due to the deterioration of concrete. The City of Findlay Engineering Department contacted the contractor that installed the flap gate to see what can be done at the CSO to install a new flap gate. It was determined that a new flap gate can be installed with the addition of carbon steel. This new design will work considering the condition of the existing headwall and the head pressures that are experienced at the CSO. Thirty thousand dollars (\$30,000.00) from the Sewer Fund is needed to cover the cost of the installation of the new flap gate at CSO 8004. Legislation to appropriate and transfer funds is requested. Ordinance No. 2021-055 was created.

FROM: Sewer Fund \$30,000.00
TO: CSO 8004 Flap Gate Rehab #35611900 \$30,000.00

### City Auditor Jim Staschiak - Revenue Estimates for fiscal year 2021

The Estimated Revenues for the next fiscal year is will be included in tonight's City Council packet provided for the July 6, 2021 City Council meeting which is the first step required under Ohio budgetary law. The figures are a best estimate of what is expected in revenues over the next eighteen (18) months. In order to meet the statutory requirements for the distribution of local government money, these documents should be accepted by Council during the July 6, 2021 meeting so that it can then be filed with the County Auditor no later than July 20, 2021. A motion for acceptance of the revenue estimates will be needed during the July 6, 2021 meeting. The Council Clerk has scheduled a public hearing before the July 6, 2021 meeting, notice of which must be published ten (10) days before the hearing during which period, the document will be available for public inspection in the City Auditor's Office. City Auditor Staschiak is requesting this letter be read into the record. The public hearing is scheduled for July 6, 2021 at 6:55pm.

Mayor Muryn - May 2021 Monthly Budget Summary

#### **COMMITTEE REPORTS:**

The **PLANNING & ZONING COMMITTEE** to whom was referred a request from Florence Wells to vacate the northern most 3.3705 feet of the first north/south alleyway east of Wilson Street.

We recommend to approve the request of Florence Wells. Ordinance No. 2021-056 was created.

The **PLANNING & ZONING COMMITTEE** to whom was referred a request from Brian Buck on behalf of his father William Buck to rezone Madison Avenue Lot 6192, 6193, 6194 from R3 Single Family High Density to C1 Local Commercial District. This request was previously discussed during the May 13, 2021 PLANNING & ZONING COMMMITTEE meeting where it was tabled.

We recommend this remain tabled.

### LEGISLATION:

### **RESOLUTIONS:**

### RESOLUTION NO. 014-2021 (no PO) requires one (1) reading

first reading

A RESOLUTION APPROVING THE EXPENDITURES MADE BY THE AUDITORS OFFICE ON THE ATTACHED LIST OF VOUCHERS WHICH EITHER EXCEED THE PURCHASE ORDER OR WERE INCURRED WITHOUT A PURCHASE ORDER EXCEEDING THE STATUTORY LIMIT OF THREE THOUSAND DOLLARS (\$3000.00) ALL IN ACCORDANCE WITH OHIO REVISED CODE 5705.41(D).

#### **ORDINANCES:**

#### ORDINANCE NO. 2021-045 (Bright Ave vacation) requires three (3) readings

third reading

AN ORDINANCE VACATING A CERTAIN PORTION OF A CERTAIN ALLEY (HEREINAFTER REFERED TO AS THE BRIGHT AVENUE VACATION) IN THE CITY OF FINDLAY, OHIO.

### ORDINANCE NO. 2021-046 (W Main Cross St vacation – City Mission) requires three (3) readings

third reading

AN ORDINANCE VACATING A CERTAIN PORTION OF A CERTAIN ALLEY (HEREINAFTER REFERED TO AS THE WEST MAIN CROSS STREET VACATION) IN THE CITY OF FINDLAY, OHIO.

### ORDINANCE NO. 2021-051 (continue Workers Compensation programs) requires three (3) readings

second reading

AN ORDINANCE AUTHORIZING THE MAYOR OF THE CITY OF FINDLAY, OHIO TO ENROLL THE CITY OF FINDLAY IN THE BUREAU OF WORKER'S COMPENSATION (BWC) GROUP RETROSPECTIVE RATING PLAN, AND DECLARING AN EMERGENCY.

### ORDINANCE NO. 2021-053 requires three (3) readings

first reading

(Airport North Apron Rehab Project, FAA Airport Improvements Program (AIP-30) Design Grant)

AN ORDINANCE AUTHORIZING THE SERVICE-SAFETY DIRECTOR OF THE CITY OF FINDLAY, OHIO TO EXECUTE THE NECESSARY GRANT APPLICATION(S) TO RECEIVE GRANT FUNDS FROM THE FEDERAL AVIATION ADMINISTRATION FOR THEIR AIRPORT IMPROVEMENT PROGRAM GRANT, APPROPRIATING FUNDS, AND DECLARING AN EMERGENCY.

**ORDINANCE NO. 2021-054** (East & E Main Cross Waterline project no. 35711300) requires three (3) readings AN ORDINANCE APPROPRIATING AND TRANSFERRING FUNDS, AND DECLARING AN EMERGENCY.

first reading

ORDINANCE NO. 2021-055 (CSO 8004 flap gate rehab) requires three (3) readings

first reading

AN ORDINANCE APPROPRIATING AND TRANSFERRING FUNDS, AND DECLARING AN EMERGENCY.

ORDINANCE NO. 2021-056 (Wilson Street vacation) requires three (3) readings

first reading

AN ORDINANCE VACATING A CERTAIN PORTION OF A CERTAIN STREET (HEREINAFTER REFERED TO AS THE WILSON STREET VACATION) IN THE CITY OF FINDLAY, OHIO.

UNFINISHED BUSINESS: OLD BUSINESS NEW BUSINESS

### City of Findlay

Christina M. Muryn, Mayor

### POLICE DEPARTMENT

Robert K. Ring, Chief of Police 318 Dorney Plaza, Room 116 • Findlay, OH 45840 Phone: 419-424-7194 • Fax: 419-424-7296 www.findlayohio.com

June 2, 2021

The Honorable Council:

A check of the records of this office shows no current criminal record on the following:

Antonio Leon Nestor E. Delgado Torres Juan J. Delgado Torres

Findlay Leon Incorporated, DBA Cancun Restaurants, 1600 Broad Avenue, Findlay, Ohio 45840.

Sincerely,

Robert K. Ring Chief of Police

#### NOTICE TO LEGISLATIVE **AUTHORITY**

### OHIO DIVISION OF LIQUOR CONTROL 6606 TUSSING ROAD, P.O. BOX 4005

REYNOLDSBURG, OHIO 43068-9005 (614)644-2360 FAX(614)644-3166

TΩ

		10	The
	TRFO TYPE 25397	FINDLAY LEON INC DBA CANCUN RESTAURANTS 1600 BROAD AV FINDLAY OHIO 45839-1441	MAYOR'S OFFICE
TAX DISTRICT RE	CEIPT NO.	FROM 05/27/2021	
96938560010  06 01 2019  05 25 2021  FILING DATE  PERMIT CLASSES	TYPE	WINGS & BREWS INC DBA STEVES DAKOTA GRILL 1600 BROAD AV FINDLAY OHIO 45839-1441	



RECEIPT NO.

05/27/2021 MAILED

32

044 TAX DISTRICT

RESPONSES MUST BE POSTMARKED NO LATER THAN.

06/28/2021

### IMPORTANT NOTICE PLEASE COMPLETE AND RETURN THIS FORM TO THE DIVISION OF LIQUOR CONTROL

WHETHER OR NOT THERE IS A REQUEST FOR A HEARING. TRFO 2720146 REFER TO THIS NUMBER IN ALL INQUIRIES

(TRANSACTION & NUMBER)

### (MUST MARK ONE OF THE FOLLOWING)

WE REQUEST A HEARING ON THE ADVISABILITY OF ISSUING THE PERMIT AND REQUEST THAT THE HEARING BE HELD IN OUR COUNTY SEAT. IN COLUMBUS.

WE DO NOT REQUEST A HEARING.

DID YOU MARK A BOX? IF NOT, THIS WILL BE CONSIDERED A LATE RESPONSE.

PLEASE SIGN BELOW AND MARK THE APPROPRIATE BOX INDICATING YOUR TITLE:

(Signature) (Title) - Clerk of County Commissioner (Date) Clerk of City Council

Township Fiscal Officer

CLERK OF FINDLAY CITY COUNCIL MUNICIPAL BLDG RM 114 318 DORNEY PLAZA FINDLAY OHIO 45840-3346



### **INCOME TAX** DEPARTMENT CHRISTINA M. MURYN, MAYOR

**Mary Price** Tax Administrator

### Monthly Collection Report to Findlay Council May 2021

Total collections for May 2021: \$2,712,771.15

	2021 <u>Year-to-date</u>	2020 <u>Year-to-date</u>	<u>Variance</u>
Withholders	9,343,898.93	8,991,732.04	352,166.89
Individuals	1,810,592.10	1,094,426.72	716,165.38
Businesses	1,580,895.86	889,591.92	691,303.94
Totals	12,735,386.89	10,975,750.68	1,759,636.21
			16.03%

### **Actual & Estimated Past-due Taxes**

Total	3,851,571.01
Businesses	176,396.85
Individuals	3,010,579.49
Withholders	664,594.67

### **Actual and Projected Revenue**

	2021 Actual Year-to-date	Percentage of Projection <u>Collected</u>	Amount to Meet Projection	Percentage to Meet Projection	2021 Projected <u>Year End</u>
Withholders	9,343,898.93	53.39%	8,156,101.07	46.61%	17,500,000.00
Individuals	1,810,592.10	78.72%	489,407.90	21.28%	2,300,000.00
Businesses	1,580,895.86	87.83%	219,104.14	12.17%	1,800,000.00
Totals	12,735,386.89	58.96%	8,864,613.11	41.04%	21,600,000.00

### Refunds Paid

	Month-to-date Quantity	Year-to-date Quantity	Month-to-date <u>Amount</u>	Year-to-date <u>Amount</u>
Withholders	13	40	3,378.89	11,611.46
Individuals	1,79	628	82,703.02	230,132.90
Businesses	21	63	3,330.44	51,131.34
Totals	213	731	89,412.35	292,875.70

### **Transfers of Overpayments**

	Month-to-date Quantity	Year-to-date Quantity	Month-to-date <u>Amount</u>	Year-to-date Amount
Withholders	. 1	7	35.49	825.73
Individuals	129	378	27,934.56	81,720.38
Businesses	22	209	12,129.77	118,437.28
Totals	152	594	40 099 82	200 983 39

Income Tay Administrator

Date

2021 Withholding	January	February	March	<u>April</u>	<u>May</u>	June	<u>July</u>	<u>August</u>	September	October	November	December	Year-to-Date
2021 Total	60,889.66	1,290,332.81	1,672,497.62	2,301,339.60	1,871,262.99								7,196,322.68
2020 Total	2,015,037.43	106,229.29	13,998.61	3,313.52	706.79								2,139,285.64
2019 Total	-	80.09	(1,710.87)	1,464.71	-								(166.07)
2018 Total	_	2,000.00	1,344.51	134.70	62.86								3,542.07
2017 Total	_	361.25	F)	157.12	862.84								1,381.21
2016 Total	146.07	106.78	493.01	170.11	297.49								1,213.46
2015 Total	_	188.58	-	763.96	-								952.54
2014 Total	_	-	-	_	-								202.07
2013 Total	-	-	-	~	-								-
2010-2012 Total	-	-	132.32	-	-								132,32
2010-2012 at 1 percent	-	-	105.86	-	-	-	-	-	-	-	_	-	105.86
2010-2012 at .25 percent	-	-	26.46	-	-	-	=	-	-	-	24		26.46
2009 & Prior at 1 percent	350.00	50.00	135.08	275.00	425.00								1,235.08
2012 & Prior at 1 percent	350.00	50.00	240.94	275.00	425.00	-	-	-	~	-	-	-	1,340.94
Prev Yr MTD Check	2,015,533.50	109,015.99	14,392.66	6,279.12	2,354.98	-	8	-	-	-	-	-	2,147,576.25
Total Category Check	2,076,423.16	1,399,348.80	1,686,890.28	2,307,618.72	1,873,617.97	-	-	-	10	-	-	-	9,343,898.93
All Years at 1% Check	2,076,423.16	1,399,348.80	1,686,863.82	2,307,618.72	1,873,617.97	-	-	-	-	-	-	-	9,343,872.47
Past-due Collections	496.07	2,786.70	14,392,66	6,279.12	2,354.98								26,309.53
% of Total that are Past Due	0,02%	0.20%	0.85%	0.27%	0.13%	#DIV/0!	#DIV/0!	#DIV/0!	#DIV/0!	#DIV/0!	#DIV/0!	#DIV/0!	0.28%
Individual													
2021 Total	275.00	8,478.65	35,268.37	146,277.34	82,931.16								273,230,52
2020 Total	125,215.10	36,994.57	189,685.72	315,069.86	537,558.71								1,204,523.96
2019 Total	14,606.59	9,218.09	20,383.85	11,982.58	19,435.05								75,626.16
2018 Total	18,942.21	15,224.33	19,413.11	16,449.01	14,291.51								84,320.17
2017 Total	14,348.23	9,502.95	12,282.45	10,766.47	10,174.35								57,074,45
2016 Total	8,554.79	6,012.34	7,489.84	4,892.18	5,703.46								32,652.61
2015 Total	6,544.82	4,328.44	3,910.85	4,437.37	1,797.60								21,019.08
2014 Total	3,143.73	3,153.83	2,114.80	4,049.03	2,528.45								14,989.84
2013 Total	3,767.30	1,839.14	2,624.96	1,849.28	1,994.91								12,075.59
2010-2012 Total	6,833.16	6,610.56	2,056.02	4,809.63	5,655.28								25,964.65
2010-2012 at 1 percent	5,466.53	5,288.45	1,644.82	3,847.70	4,524.22	-	-	-	-	-	-	-	20,771.72
2010-2012 at .25 percent	1,366.63	1,322.11	411.20	961.93	1,131.06	-	-	-		-	-	~	5,192.93
2009 & Prior at 1 percent	150.00	2,915.82	982.57	4,368.38	698.30								9,115.07
2012 & Prior at 1 percent	5,616.53	8,204.27	2,627.39	8,216.08	5,222.52	-	-	-	-	-	-	-	29,886.79
Prev Yr MTD Check	202,105.93	95,800.07	260,944.17	378,673.79	599,837.62	-	-	-	-	-	-	-	1,537,361.58
Total Category Check	202,380.93	104,278.72	296,212.54	524,951.13	682,768.78	-	-	-	-	-	-	-	1,810,592.10
All Years at 1% Check	201,014.30	102,956.61	295,801.34	523,989.20	681,637.72	-	-		-	-		-	1,805,399.17
Past-due Collections	76,890.83	58,805.50	71,258.45	63,603.93	62,278.91								332,837.62
% of Total that are Past Due	37.99%	56.39%	24.06%	12.12%	9.12%	#DIV/0!	#DIV/0!	#DIV/0!	#DIV/0!	#DIV/0!	#DIV/0!	#DIV/0!	18.38%

2021 Business	January	February	March	<u>April</u>	May	June	July	August	September	October	November	December	Year-to-Date
2021 Total	8,593.16	20,387.86	89,307.68	192,231,52	62,471.46								372,991.68
2020 Total	55,591.81	44,192.98	384,301.76	584,321.09	91,469,62								1,159,877.26
2019 Total	2,252.35	2,774.39	15,036.22	877.00	1,551.00								22,490.96
2018 Total	2,677.13	5,721.80	2,876.33	1,299,84	813.69								13,388.79
2017 Total	1,445.55	276.00	620.89	2,427.90	31.38								4,801,72
2016 Total	654.15	1,034.09	647.28	431.52	-								2,767,04
2015 Total	222.26	333,01	869.14	570.00	_								
2014 Total	777	253.36	977.14	642.00	<u> </u>								1,994.41
2013 Total	_	118.66	-		_								1,872.50
													118.66
2010-2012 Total	37.50	470.59	-	37.50	47.25								592.84
2010-2012 at 1 percent	30.00	376.47	-	30.00	37.80	-	-	-	-	-	-	•	474.27
2010-2012 at .25 percent	7.50	94.12	-	7.50	9.45	-	-	-	_	_	-	_	118.57
2009 & Prior at 1 percent	~	-	-	-	-	-	-	-		-	-	-	_
2012 & Prior at 1 percent	30.00	376.47	-	30.00	37.80	-	-	-	-		-	(47)	474.27
Prev Yr MTD Check	62,880.75	55,174.88	405,328.76	590,606.85	93,912.94	-	-	-	-	-	-	120	1,207,904.18
Total Category Check	71,473.91	75,562.74	494,636.44	782,838.37	156,384.40	-	-	-	-	-	-	_	1,580,895.86
All Years at 1% Check	71,466.41	75,468.62	494,636.44	782,830.87	156,374.95	-	-	-	-	_	-	590	1,580,777.29
Past-due Collections	5,036.59	8,207.51	5,990.78	5,408.76	892.32								25,535,96
% of Total that are Past Due	7.05%	10.86%	1.21%	0.69%	0.57%	#DIV/0!	#DIV/0!	#DIV/0!	#DIV/0!	#DIV/0!	#DIV/0!	#DIV/0!	1.62%
Totals													
2021 Total	69,757.82	1,319,199.32	1,797,073.67	2,639,848.46	2,016,665.61	-	-	-	-	-		-	7,842,544.88
2020 Total	2,195,844.34	187,416.84	587,986.09	902,704.47	629,735.12	2	3	-	-	-	(2)	-	4,503,686.86
2019 Total	16,858.94	12,072.57	33,709.20	14,324.29	20,986.05	-	*	57	-	-	-	-	97,951.05
2018 Total	21,619.34	22,946.13	23,633.95	17,883.55	15,168.06	-	-	-	-	-	-	-	101,251.03
2017 Total	15,793.78	10,140.20	12,903.34	13,351.49	11,068.57	-	-	F1	-	-	-	-	63,257.38
2016 Total	9,355.01	7,153.21	8,630.13	5,493.81	6,000.95	-	-	-	-	-	-	-	36,633.11
2015 Total	6,767.08	4,850.03	4,779.99	5,771.33	1,797.60	-	-	-	-	-	-	-	23,966.03
2014 Total	3,143.73	3,407.19	3,091.94	4,691.03	2,528.45	-	-	-	0.00	-	-	9	16,862.34
2013 Total	3,767.30	1,957.80	2,624.96	1,849.28	1,994.91	-	-	-	-	-	-	-	12,194.25
2010-2012 Total	6,870.66	7,081.15	2,188.34	4,847.13	5,702.53	-	-	-	-	-	-	-	26,689.81
2010-2012 at 1 percent	5,496.53	5,664.92	1,750.67	3,877.70	4,562.02	-	-	-	-	-	-	-	21,351.85
2010-2012 at .25 percent	1,374.13	1,416.23	437.67	969.43	1,140.51	-	-	-	-	-	-	-	5,337.96
2009 & Prior at 1 percent	500.00	2,965.82	1,117.65	4,643.38	1,123.30	-	-	-	-	-	-	-	10,350.15
2012 & Prior at 1 percent	5,996.53	8,630.74	2,868.32	8,521.08	5,685.32	-	7.0	-	-	-	-	-	31,702.00
Prev Yr MTD Check	2,280,520.18	259,990.94	680,665.59	975,559.76	696,105.54	-	-	-	-	-	-	-	4,892,842.01
Total All Categories Check	2,350,278.00	1,579,190.26	2,477,739.26	3,615,408.22	2,712,771.15	-	-	-	-	-	-	-	12,735,386.89
All Years at 1% Check	2,348,903.87	1,577,774.03	2,477,301.59	3,614,438.79	2,711,630.64		-		-	-			12,730,048.93
Past-due Collections	82,423.49	69,799.71	91,641.89	75,291.81	65,526.21	-	-	520	-	-	-	-	384,683.11
% of Total that are Past Due	3.51%	4.42%	3,70%	2.08%	2.42%	#DIV/0!	#DIV/0!	#DIV/0!	#DIV/0!	#DIV/0!	#DIV/0!	#DIV/0!	3.02%

# City of Findlay Income Tax Department

### Monthly Collection Report to City Council

### For the Month of May 2021

A. Month-to-date quantity:	Individuals	Businesses
B. Cumulative quantity:		
C. Cumulative quantity with no filing obligations:	-	
D. Cumulative quantity with no tax liabilities:		
E. Quantity not required to make estimate payments:		
F. Quantity already making estimate payments:		
G. Cumulative quantity HB 49 Opt-in election:		
H. Quantity remaining $(B-C-D-E-F-G)$ :	$\mathscr{D}$	$\mathcal{A}$
For the remaining individual and business estimate declarations, primarily for tax year 2019 expected date amount is \$	taxpayers (H), the aggre- to be paid on the extens	gate reported ion request due
House Bill 49 Municipal Net Profit	Opt-in Information	
Number of Businesses: Month-to-date	Year-to-date	22
HB 49 .5 Percent Fees: Month-to-date	Year-to-date	8

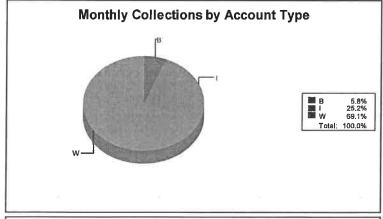
### Findlay Income Tax Department


### **Monthly Collections Report**

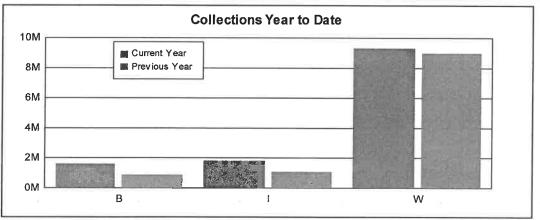
Tuesday, June 1, 2021 6:48:08AM

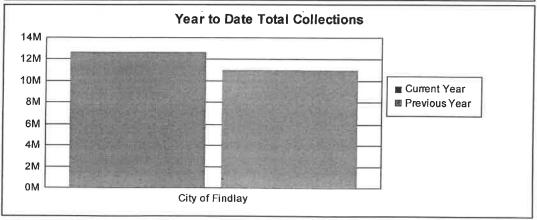
### For Period May 1, 2021 through May 31, 2021 City of Findlay

Account Type	Monthly Total	2021 Year to Date	2020 Year to Date	Increase (Decrease)	% Change	2021 Month to Date	Previous Year(s) Month to Date
w	1,873,617.97	9,343,898.93	8,991,732.04	352,166.89	3.92	1,871,262.99	2,354.98
I	682,768.78	1,810,592.10	1,094,426.72	716,165.38	65.44	82,931.16	599,837.62
В	156,384.40	1,580,895.86	889,591.92	691,303.94	77.71	62,471.46	93,912.94
otals:	2,712,771.15	12,735,386.89	10,975,750.68	1,759,636.21	16.03	2,016,665.61	696,105.54









Findlay Fire Department
Monthly Activities Report - 2021
Submitted By: Joshua S. Eberle, Fire Chief

			Submit	ted By: Jos	hua S. Eber	le, Fire Chie	f					
Fire Statistics	JAN	FEB	MAR	APR	MAY	JUN	JUL	AUG	SEP	OCT	NOV	DEC
Fires	5	5	8	7	9							
Assist Other Agency	111	90	94	91	75							
Emergency Medical Service (EMS)	24	28	21	16	22							
Car Accidents	16	12	25	11	24							
Rescues (Extrication, Water, Elevator)	1	3	4	3	3							
Hazmat	7	9	8	8	12							
Good Intent	9	6	7	2	5							
Burning Complaints	1	1	3	8	6							
False Alarms	26	25	25	30	27		- /-					
Totals	200	179	195	176	183	0	0	0	0	0	0	0
Runs by District	15-110/01				MILLER III		G I PREAS		A GIV E		F 31. 34.	
Station 1 - (South Main St)	60	71	73	65	65							
Station 2 - (North Main St)	56	50	56	51	44							
Station 3 - (Tiffin Ave)	43	28	31	31	36							
Station 4 - (CR 236)	41	30	35	29	38							
Totals	200	179	195	176	183	0	0	0	0	0	0	0
			Fi	ire Preve	ention B	ureau						
Construction								200				
Code Interpretations	2	3		3	2							
Inspections	8		2									
Plan Reviews	2	11			2							
System Acceptance Tests	1				1							
Totals	13	4	2	3	5	0	0	0	0	0	0	0
Existing Structure - Additions							TV TEL					
Code Interpretations	5	2	2	4	1							
Inspections	9	7	6	8	2							
Plan Reviews	6	5	10	7	13							
System Acceptance Tests	11	7	4	6	4							
Totals	31	21	22	25	20	0	0	0	0	0	0	0
Fire Investigations	JAN	FEB	MAR	APR	MAY	JUN	JUL	AUG	SEP	OCT	NOV	DEC
Cause and Determination								1				
Accidental	1	1	2	2								
Undetermined	2											
Incindiary												
Fire Investigation Activities												
Follow-up	2	1	7	7								
Interviews	2											
Assists Totals	7	2	9	9	0	0	0	0	0	0		-
			3	3	- 0	.0	0		- 0	U	0	0
Inspections			4			10000	9 2 T					
Assembly	1		1									
Business	9	4	10	4	7							
Education K-12			1									
Education Pre-School	3	11	1		2							
Factory												
Mercantile												
Hazardous / Fireworks												
Institutional		2										
Mercantile												
Residential		8		1	1							
Adoption / Foster Care	1	3	1		1							
Pre-Fire Plan	2	18	15		5							
Storage	1		1									
Utility Mobile Food Vendors												
Utility Outbuildings												
Vacant Structures			1									
Totals	17	36	31	5	16	0	0	0	0	0	0	

Fire Statistics	JAN	FEB	MAR	APR	MAY	JUN	JUL	AUG	SEP	OCT	NOV	DEC
Prevention												
Code Interpretations	4	4	1	10	7							
Complaints	1	1	5	1	3							
Fireworks Exhibitions / Events				3	2							
Knox Box Consults/Maint.	1		4	1	3							
Other												
Fire Plan Updates												
Pre-Fire Plan	1											
Property Research	1	6	5	3	1							
Safety Presentations					2							
Re-inspections		24	3	4	1							
Background Checks												
Totals	8	35	18	22	19	0	0	0	0	0	0	0
Public Presentations				S-150			12.13	1000	R H TO			
Station Tours												
Truck Visits												
Meetings Attended	5	7		7	3							
School / Seminars Attended	6	6			6							
Birthday Parade / Drive-by												
Community Connection												
Safety Presentations		1										
Totals	11	13	0	7	9	0	0	0	0	0	0	0

### THE SUPREME COURT OF OHIO Individual Judge

### MUNICIPAL COURT AND COUNTY COURT

Court: FINDLAY MUNICIPAL COURT Judge: ALAN D HACKENBERG

May 2021

Report for the month of:

Date of completion of most recent physical inventory

07/15/2020

В C D E F G H T V Personal Injury & Property Damage Misdemeanors Other Traffic Visiting Judge Contracts Other Civil F.E.D. TOTAL Pending beginning of period New cases filed Cases transferred in, reactivated or redesignated TOTAL (Add lines 1-3) Jury trial Court trial Default Guilty or no contest plea to original charge 8 Guilty or no contest plea to reduced charge 9 Dismissal for lack of speedy trial(criminal) or want of 10prosecution (civil) Other Dismissals 11 Transfer to another judge or court 12 Referral to private judge 13 Unavailability of party for trial or sentencing 14 Bankruptcy stay or interlocutory appeal 15 Other terminations 16 TOTAL (Add lines 5-16) 17 O Pending end of period (Subtract line 17 from line 4) 18 Cases pending beyond time guideline 19 n Number of months oldest case is beyond time guideline 20 Cases submitted awaiting sentencing or judgment 21 beyond time guideline 

Fax to:
(614) 387-9419
-orMail to:
Court Statistical Reporting Section
Supreme Court of Ohio
65 South Front Street, 6th Floor
Columbus, Ohio 43215-3431

	,,	
	_	
+	1	~

5/2/2021

ALAN D HACKENBERG	Date
Preparer's name and telephone number if other than judge (print or type)	Date
ALAN D HACKENBERG	Date

# THE SUPREME COURT OF OHIO Administrative Judge MUNICIPAL COURT AND COUNTY COURT

Court:

FINDLAY MUNICIPAL COURT

Judge: ALAN D HACKENBERG

Report for the month of:

May 2021

		Α	В	С	D	E	F	G	Н	I	Т
		Felonies	Misdemeanors	O.M.V.I.	Other Traffic	Personal Injury & Property	Contracts	F.E.D.	Other Civil	Small Claims	TOTAL
Pending beginning of period	1	2	109	15	235	5	341	14	0	176	897
New cases filed		14	157	45	659	2	97	14	0	81	1069
Cases transferred in, reactivated or redesignated	3	0	17	2	57	0	2	0	0	0	78
TOTAL (Add lines 1-3)	4	16	283	62	951	7	440	28	0	257	2044
Trial/Hearing by judge (include bindover by preliminary hearing, guilty or no contest pleas and defaults	5	0	22	1	23	0	55	8	0	0	109
Hearing by Magistrate (Include guilty or no contest pleas and defaults	6		0	1	25	0	0	0	0	44	70
Transfer (Inlclude waivers of preliminary hearing and individual judge assignments	7	13	94	35	75	1	5	0	0	0	223
Dismissal for lack of speedy trial (criminal) or want of prosecution (civil)	8	0	0	0	0	1	9	0	0	0	10
Other dismissals (Include dismissals at preliminary hearing)	9	0	3	0	9	0	18	1	0	32	63
Violations Bureau	10		0		498			Automotive State of the State o			498
Unavailability of party for trial or sentencing	11	0	41	2	37	0	0	0	0	0	80
Bankruptcy stay or interlocutory appeal	12	0	0	0	0	0	0	0	0	0	0
Other terminations	13	0	34	2	12	0	6	0	0	0	54
TOTAL (Add lines 5-13)	14	13	194	41	679	2	93	9	0	76	1107
Pending end of period (Subtract line 14 from line 4)	15	3	89	21	272	5	347	19	0	181	937
Cases pending beyond time guideline	16	0	0	0	0	0	0	0	0	0	0
Number of months oldest case is beyond time guideline	17	0	0	0	0	0	0	0	0	0	0

FTP	5/2	2
-----	-----	---

Fax to:
(614) 387-9419
-orMail to:
Court Statistical Reporting Section
Supreme Court of Ohio
65 South Front Street, 6th Floor
Columbus, Ohio 43215-3431

ALAN D HACKENBERG

Date

Preparer's name and telephone number if other than judge (print or type)

Date

### THE SUPREME COURT OF OHIO **Individual Judge** MUNICIPAL COURT AND COUNTY COURT

Court:

FINDLAY MUNICIPAL COURT

Judge: STEPHANIE M BISHOP

Date of completion of most recent physical inventory

05/12/2021

Report for the month of: May 2021

							_			
		В	C	D	E	F	G	Н	Т	V
		Misdemeanors	O.V.I.	Other Traffic	Personal Injury & Property Damage	Contracts	F.E.D.	Other Civil	TOTAL	Visiting Judge
Pending beginning of period	_	179	71	96	0	19	1	0	366	0
New cases filed	_	47	19 :	36	0	3	0	0	105	0
Cases transferred in, reactivated or redesignated	_	9	0	6	0	0	0	0	15	0
TOTAL (Add lines 1-3)	4	235	90	138	0	22	1	0	486	0
Jury trial	5	0	Ö	0	0	0	0	0	0	0
Court trial	6	0	0	0	0	0	0	0	0	0
Default	7				0	0	1	0	t	1
Guilty or no contest plea to original charge	8	19	6	16			Gen		41	15
Guilty or no contest plea to reduced charge	9	6	1	2					9	4
Dismissal for lack of speedy trial(criminal) or want of prosecution (civil)	10	0	0	0	0	0	0	0	0	0
Other Dismissals	11	18	0	4	0	0	0	0	22	2
Transfer to another judge or court	12	Ó	2	0	0	0	0	0	2	0
Referral to private judge	13				0	0	0	0	0	0
Unavailability of party for trial or sentencing	14	6	1	4	0	0	0	0	11	0
Bankruptcy stay or interlocutory appeal	15	0	0	0	0	0	0	0	0	0
Other terminations	16	1	3	1	0	4	0	0	9	2
TOTAL (Add lines 5-16)	17	50	13	27	0	4	1	0	95	0
Pending end of period (Subtract line 17 from line 4)	8	185	77	111	0	18	0	0	391	0
Cases pending beyond time guideline 1	9	0	0	0	0	0	0	0	0	0
Number of months oldest case is beyond time guideline 2	0:0	0	0	0	0	0	0	0	0	0
Cases submitted awaiting sentencing or judgment beyond time guideline	1	0	0	0	0	0	0	0	0	0

Fax to: (614) 387-9419 Mail to:
Court Statistical Reporting Section
Supreme Court of Ohio
65 South Front Street, 6th Floor
Columbus, Ohio 43215-3431

	FT
STEPHANIE M BISHOP	

FTP
-----

Preparer's name and telephone number if other than judge (print or type)

Date

Date

ALAN D HACKENBERG

Date

### MONTHLY REPORT

ALAN D. HACKENBERG, JUDGE STEPHANIE M. BISHOP, JUDGE HEATHER M EIGEL, CLERK DAVID D. BEACH Director of Court Services

FINDLAY MUNICIPAL COURT 318 DORNEY PLAZA RM 206 FINDLAY, OHIO 45839 TELEPHONE 419-424-7141 FAX 419-424-7803

FINDLAY MUNICIPAL COURT Monthly Report for May, 2021

TINDDAT MONICIPAL COURT M	Monthly Repor	t for May, 20	21		PAGE 1
	*	*****CURRENT	YEAR*****	********	YEAR******
CACEC ETTER		MTD	YTD	MTD	YTD
CASES FILED: TRAFFIC					111)
		704	3,371	291	2,381
TRAFFIC COMPANION		105	448	68	350
CRIMINAL		171	778	126	
CRIMINAL COMPANION		17	61	17	661
SEARCH WARRANT		6	30	11	76
CIVIL		113	609	81	41
SMALL CLAIMS		81	425	26	1,210
EXTRADITION		1	10	2	338
HABITUAL TRAFFIC VI	OLATOR	_	4		9
OTHER		17	114		_
	TOTALS	1,215		8	60
COURT PROCEEDINGS:	- 4-1125	1,210	5,850	630	5,126
Admin License Suspe	ension	2	2		
APPEAL DOG DESIGNATI	ION	-	3	-	_
Arraignment	·	782	1	-	-
Attachment			4,201	273	3,409
Bond		12	26	6	65
Civil Status Confere	n a a	8	18	3	11
COMMUNITY SERVICE RE		4	12	10	21
Contempt of Court	1 A T E'M	15	99	8	76
CONTESTED DUS CONTEM	IDM IIMAAAA	53	202	37	168
Contested Small Clai	IPT HEARING	3	4	-	_
Continued Continued	.ms	1	5	_	1
Damages		556	3,021	766	3,617
		-	4	2	10
Debtors Examination		22	87	6	67
Default		-	3	-	4
Desk Review		211	937	135	998
DIVERSION PLEA		2	19	4	12
DUS CLINIC		-	72	_	_
DUS DIVERSION REVIEW		10	56	4	37
Expungement		9	33	10	28
Extradition		-	8	1	5
Forcible Detention		9	54	9	70
Garnishment		-	4	1	
Hearing on Motion		15	54	7	4
HEARING ON WARRANT		41	216	15	43
Jury Trial		•	_	-	18
Limited Privileges		~	4	_	2
Marriage		4	15	3	1
Miscellaneous		_	19	3	6
Motion to Compel		_	4.7	_	11
Motion to Dismiss		_	_	-	1
Motion to Withdraw as	Counsel	_	8	-	1
Plea		85	8 474	5	16
Preliminary		11		108	542
Pre-Trial		177	33	_	45
Pre-Trial with Judge		52	866 283	114	790
Reconsideration of Se	ntence	52	283 9	69 1	375

		******CURRENT MTD	YEAR***** YTD	*******LAST MTD	YEAR******
Restitution		**	_		YTD
Revivor		9	65	8	8
Revocation		15	58	Τ.	17
RULE 4		_	1	20	73
SECOND PRETRIAL		85	432	-	
Sentencing		8	432	90	479
Small Claims		52	305	12	48
STATUS CONFERENCE		1,310	6,498	25	242
Suppression		3	11	2	3,744
TELEPHONE PRETRIAL		35		4	13
Trial		35	134	11	47
		7	28	3	21
WRIT OF RESTITUTION		7	42	4	56
WRITTEN PLEA		8	30	_	33
	TOTALS	3,623	18,502	1,777	15,236

	abidul ( ) ( man = =	~		PAGE 3
	******CURRENT MTD	YEAR*****	******LAST	YEAR******
CRIMINAL VIOLATIONS:	131 D	YTD	MTD	YTD
ASSAULT	5	4.0		
BURGLARY	5	19	6	26
CONTEMPT	-	_	1	1
CRIMINAL DAMAGING	1	1	-	2
CRIMINAL TRESPASS	1 9	8	5	13
DISORDERLY CONDUCT	•	26	2	20
DOMESTIC VIOLENCE	10	53	6	38
DRUG ABUSE	21	74	11	82
OPEN CONTAINER PROHIBITED	44	264	33	171
OVI	3	11	5	21
RESISTING ARREST	1	1	2	2
ROBBERY	2	8	1	8
TELEPHONE HARASSMENT	1	1		2
THEFT	_		2	6
UNDERAGE CONSUMPTION	17	98	16	99
OTHER CRIMINAL	1	4	~	6
	73	272	53	242
TRAFFIC VIOLATIONS:	188	840	143	739
ACD/SPEED				.03
DISOBEYING TRAFFIC CONTROL DEV	22	109.	18	87
DRIVING UNDER SUSPENSION	18	89	11	79
EXPIRED REGISTRATION	59	328	42	224
FAIL TO MAINTAIN CONTROL	5	18	2	89
FAILURE TO YIELD RIGHT OF WAY	17	117	19	119
	20	82	12	45
LEAVING SCENE OF AN ACCIDENT LEFT OF CENTER	2	22	4	26
OVERLOAD	1	3	2	7
OVERDOAD	87	438	-	190
PASSING A STOPPED SCHOOL BUS	58	244	37	154
RECKLESS OPERATION	6	17	_	5
SEAT BELT	1	4	1	4
SPEEDING	96	403	11	195
OTHER TRAFFIC	281	1,309	125	876
	136	636	75	631
TOTALS	809	3,819	359	2,731
				-,,01

NOTE: SEARCH WARRANTS NOT INCLUDED IN VIOLATION TOTALS

	- ·	.021		PAGE
	******CURRENT MTD	YEAR***** YTD		YEAR*****
ARRESTING AGENCY:	111.0	110	MTD	YTD
PATROL				
OVERTIME PARKING	-	~	_	
TRAFFIC OTHER	505	2,278	151	1 500
OMVI	28	109	14	1,507 66
CRIMINAL FELONIES	2	8	_	1
CRIMINAL MISDEMEANORS	41	205	22	116
SEARCH WARRANTS	2	3	3	7
FINDLAY P.D. (BY ORDINANCE)			J	,
OVERTIME PARKING	-	_	_	_
TRAFFIC OTHER	160	898	120	662
OMVI	23	93	17	58
CRIMINAL FELONIES	-	_	-	_
CRIMINAL MISDEMEANORS	29	195	21	159
SEARCH WARRANTS		-	-	_
FINDLAY P.D. (BY ORC)				
OVERTIME PARKING TRAFFIC OTHER	-	_	_	_
OMVI	_	1		3
CRIMINAL FELONIES	_	1	1	1
CRIMINAL MISDEMEANORS	10	31	7	51
SEARCH WARRANTS	76	291	72	298
SHERIFF	1	19	7	27
OVERTIME PARKING				
TRAFFIC OTHER	-	_	-	-
OMVI	81	369	47	347
CRIMINAL FELONIES	8	42	7	26
CRIMINAL MISDEMEANORS	1	6	1	4
SEARCH WARRANTS	17 3	72	11	73
OTHERS	3	8	1	5
OVERTIME PARKING	_	_		
TRAFFIC OTHER	5	29	4	-
OMVI	_	-	4 	58
CRIMINAL FELONIES	_		_	5
CRIMINAL MISDEMEANORS	11	30	7	-
SEARCH WARRANTS	_	-	-	33
TOT	ALS 1,003	4,688	513	2
PROBATION:	2,000	4,000	313	3,509
ESTABLISHED	14	70	14	62
TERMINATED	24	112	25	111
CURRENT	27	27	36	36
TOT		209	75	
2 4 4 4		203	15	209

	a, –		PAGE 5		
	******CURRENT MTD	YEAR***** YTD	*******LAST MTD	YEAR******	
ACTIVITIES ORDERED:			1111	YTD	
ALCOHOL/SUBSTANCE EVAL	5	40	10		
ANGER MANAGEMENT	2	2	13	68	
BENCH WARRANT TO AGENCY	310	-	4	7	
COMMUNITY SERVICE	1	1,313	57	633	
COMMUNITY SERVICE COUNTY	12	3	2	3	
COMMUNITY SERVICE INDIVIDUAL	13	80	22	94	
COMMUNITY SERVICE NO JAIL	13	64	10	82	
DIP	_	3	_	1	
DOMESTIC VIOLENCE PROGRAM	11	63	18	78	
ELECTRONIC HOME MONITORING	_	2	-	1	
HOUSE ARREST	_	5	3	13	
JAIL	_	_	3	20	
Jail Term Suspended Condition	3	28	11	43	
MENTAL EVAL	-	1	_	_	
NO CONTACT WITH VICTIM	1	4	2	5	
	4	6	_	_	
Pay Restitution Probation	4	12	_	8	
SCRAM	6	33	6	34	
	3	18	7	21	
STAR Program	8	22	5	45	
TREATMENT CLEARVIEW SERV	4	6	1	9	
TREATMENT FRC	_	9	11	44	
TREATMENT MISCELLANEIOUS	-	15	5	22	
UCP	_	3	1	3	
VIP	11	56	18		
TOTALS	399	1,788	199	1,313	

				110
ECEIPTS DEPOSITED:				
ALCOHOL MONITORING	\$4,527.00	617 500 75	40.00==	
BOND FEES	\$350.00	\$17,590.75	\$2,236.00	\$11,688.8
CIVIL DEPOSIT TENDERS	(\$60.00)	\$1,715.00	\$875.00	\$2,520.0
COURT COST	\$54,091.70	\$0.00	\$271.35	\$2,232.2
DUI ENFORCEMENT	\$2,840.97	\$296,441.97	\$27,637.66	\$305,886.1
ELECTRONIC IMAGING	\$3,717.00	\$14,320.31	\$1,548.22	\$11,844.4
FINES & FORFEITURES	169,018.03	\$19,872.79	\$1,797.47	\$19,071.1
FUND REIMBURSEMENT	\$0.00	\$912,941.52	111,976.80	\$830,515.0
INDIGENT DRIVER ALCOHOL	\$658.40	\$0.00	\$0.00	\$0.0
INMATE MEDICAL EXPENSE	\$0.00	\$3,555.95	\$745.31	\$2,511.5
INTEREST	\$26.57	\$0.00	\$0.00	\$0.0
JAIL HOUSING	\$16,737.95	\$121.86	\$39.91	\$314.2
JAIL REIMBURSEMENT	\$521.00	\$97,084.97	\$14,309.06	\$73,988.8
LEGAL RESEARCH	\$11.00	\$1,815.50	\$180.00	\$1,490.8
MEDIATION	\$1,164.00	\$41.50	\$3.00	\$16.4
MISCELLANEOUS	\$27,165.15	\$6,206.50	\$518.50	\$5,990.9
MUNI COURT COMPUTERIZATION	\$5,798.26	\$138,704.59	\$11,598.48	\$103,878.1
MUNI COURT IMPROVEMENT	\$14,975.75	\$29,882.48	\$1,805.00	\$19,007.1
RESTITUTION	\$442.29	\$78,085.04	\$5,396.90	\$60,440.1
SPECIAL PROJECTS	\$25,042.85	\$4,539.44	\$821.78	\$3,090.7
STATE PATROL	\$20,492.07	\$130,900.51	\$9,721.49	\$102,764.1
TRAFFIC/CRIMINAL BONDS	\$10,914.75	\$110,784.66	\$7,669.37	\$84,752.8
BONDS	710, 914.75	\$31,445.66	\$3,377.70	\$2,214.5
	358,434.74	\$1,896,051.00	202,529.00	\$1,644,218.30
STRIBUTIONS:		4-7550,002.00	202,523.00	71,044,216.30
ALCOHOL MONITORING	\$3,807.00	\$16,870.75	\$2,090.00	611 212 0
BOND FEES	\$325.00	\$1,690.00	\$875.00	\$11,313.84
CIVIL DEPOSIT TENDERS	\$500.00	\$725.00	\$499.13	\$2,520.00
COURT COST	\$52,953.70	\$295,218.84	\$27,522.66	\$2,489.43
DUI ENFORCEMENT	\$2,834.19	\$14,299.97	\$1,513.05	\$304,995.10
ELECTRONIC IMAGING	\$3,708.00	\$19,845.79	\$1,782.47	\$11,761.81
FINES & FORFEITURES	168,642.15	\$914,735.11		\$19,002.13
FUND REIMBURSEMENT	\$0.00	\$0.00	110,820.90 \$0.00	\$835,718.98
INDIGENT DRIVER ALCOHOL	\$658.40	\$3,555.95	\$720.31	\$0.00
INMATE MEDICAL EXPENSE	\$0.00	\$0.00	\$0.00	\$2,486.59
INTEREST	\$26.57	\$121.86	\$39.91	\$0.00
JAIL HOUSING	\$16,737.95	\$97,084.97	\$13,776.51	\$314.21
JAIL REIMBURSEMENT	\$521.00	\$1,815.50	\$180.00	\$73,456.26
LEGAL RESEARCH	\$11.00	\$41.50	\$3.00	\$1,490.87
MEDIATION	\$1,162.00	\$6,199.50	\$515.50	\$16.47
MISCELLANEOUS	\$32,432.93	\$189,602.89	\$20,999.26	\$5,969.91
MUNI COURT COMPUTERIZATION	\$5,789.26	\$29,856.48	\$1,790.00	\$160,451.91
MUNI COURT IMPROVEMENT	\$14,945.75	\$78,012.04	•	\$18,938.15
RESTITUTION	\$442.29		\$5,346.90	\$60,210.16
SPECIAL PROJECTS	\$24,994.85	\$4,385.10 \$130,778.51	\$521.78	\$2,704.54
	\$20,337.07	\$130,778.51	\$9,641.49 \$6,875.37	\$102,396.16 \$83,353.84
STATE PATROL			•	
STATE PATROL	350,829.11	\$1,915,391.42	205,513.24	\$1,699,590.34

	alle alle alle alle alle alle alle alle			PAGE /
CIMY OF TIME	M'.	RRENT YEAR***** ID YTD	*******LAST MTD	YEAR****** YTD
CITY OF FINDLAY HANCOCK COUNTY OTHERS	163,293.60 \$20,501.60 121,622.38	\$899,850.08 \$113,146.34 \$642,681.73	\$87,176.56 \$12,703.62 \$89,745.38	\$717,216.47 \$86,935.32
STATE OF OHIO	\$52,004.31	\$277,852.44	\$21,889.74	\$691,686.31 \$241,782.09
	357,421.89	\$1,933,530.59	211,515.30	\$1,737,620.19
STEPHANIE M. BISHOP, JUDGE		ALAN D. HACKEN	BERG, JUDGE	
DISCLAIMER: RECEIPTS COLL	ECTED ARE NOT TO E	BE CONFUSED WITH R	ECEIPTS DEPOSIT	



### ENGINEERING DEPARTMENT

JEREMY D. KALB, PE CITY ENGINEER

Honorable City Council Findlay, OH 45840

June 8, 2021

RE:

Airport North Apron Rehab Project No. 35210500, FAA Airport Improvements Program (AIP-30) Design Grant

Dear Council Members.

The Federal Aviation Administration (FAA) has awarded the City a grant in the amount of \$89,046 for the above listed project. These grant funds will cover 100-percent of the design cost for the North Apron Rehab project, which was included in the 2021 Capital Improvement Plan.

In order to accept the grant funds some legislation that was previously missed will need to be completed prior to the agreement deadline of June 25, 2021. For the grant to be executed by the June 25<sup>th</sup> date, legislation is necessary to allow the Service-Safety Director to apply for the FAA AIP-30 grant and to enter into a grant agreement with the Federal Aviation Administration.

By copy of this letter, the Law Director is requested to prepare the necessary legislation to allow the Service-Safety Director to apply for funding from the Federal Aviation Administration Airport Improvements Program (AIP-30) and to enter into a grant agreement with the Federal Aviation Administration.

If you have any questions, please feel free to contact me.

Sincerely,

Jeremy Kalb City Engineer

pc: Don Rasmussen, Law Director

Jim Staschiak II, Auditor

JAK.



## ENGINEERING DEPARTMENT

JEREMY D. KALB, PE CITY ENGINEER

Honorable City Council Findlay, OH 45840

June 8, 2021

RE: Project No. 35210500 Airport North Apron Rehab, FAA AIP-30 Design Grant

Dear Council Members,

As you are aware, the Federal Aviation Administration has awarded the City a grant in the amount of \$89,046 for the design portion of the above listed project. The awarded grant funds will cover 100-percent of the design cost of the North Apron Rehab project.

Ordinance 2021-0XX has been created to allow Mr. Martin to apply for the grant and to enter into the FAA AIP-30 grant agreement.

By copy of this letter, the Law Director is requested to prepare the necessary legislation to appropriate the funds as follows:

FROM: FAA AIP-30 Grant \$ 89,046

TO: 35210500 Airport North Apron Rehab (AIP-30) \$ 89,046

If you have any questions, please feel free to contact me.

Sincerely,

Jeremy Kalb City Engineer

pc: Don Rasmussen, Law Director

Jim Staschiak II. Auditor

2/



## ENGINEERING DEPARTMENT

JEREMY D. KALB, PE CITY ENGINEER

Honorable City Council Findlay, OH 45840

June 8, 2021

RE: Project No. 35711300 East & E. Main Cross Waterline

Dear Council Members,

As you may be aware, we are going to be raising the intersection of E. Main Cross, East Street, and Martin Luther King Parkway as part of the MLK Parkway project. Due to the scale of the project and the amount of traffic that uses the intersection on a daily basis we are wanting to replace the waterline within the project footprint while the intersection is under construction.

Originally there was \$50,000 from the water fund that was appropriated to the East & E. Main Cross Waterline project to reroute the existing waterline out of a storm manhole. After investigating the condition of the existing waterline within the project limits, it was determined the existing waterline would likely be up for a replacement within the next 5-7 years. We received a quote from the contractor to replace the waterline within the footprint from a set of plans that was provided by the Engineering Department. With the placement of new gate valves and the alignment of the new waterline, we will be able to run in all directions without the need to shut down the intersection in any future projects. In order to replace the waterline within the footprint of the MLK Parkway project, an additional appropriation of \$135,000 is needed to cover the additional cost.

By copy of this letter, the Law Director is requested to prepare the necessary legislation to appropriate and transfer funds as follows:

FROM: Water Fund \$ 135,000

TO: 35711300 East & E. Main Cross Waterline \$ 135,000

If you have any questions, please feel free to contact me.

Sincerely,

Jerémy Kalb City Engineer

pc: Don Rasmussen, Law Director Jim Staschiak II, Auditor



### OFFICE OF THE MAYOR CHRISTINA M. MURYN

Rob Martin, BSN, MBA Service-Safety Director

June 2, 2021

### Dear Honorable Council:

I respectfully request your confirmation of Mary Price to the position of Income Tax Administrator for the Income Tax Department. I would like to make this appointment effective June 16, 2021.

Mary has been serving in the role of Interim Income Tax Administrator since April 5, 2021 and has performed at a very high level. She has prior experience in the Income Tax Department as a Tax Administrator Agent and she also has previous management experience. Mary, along with three other qualified candidates, interviewed for the position of Income Tax Administrator in late May 2021. The interview panel agreed that Mary was the top candidate for the role.

I feel that with this appointment the Income Tax Department is positioned to continue providing the excellent service that our community members expect and deserve. If you have any questions, please contact me directly.

Sincerely,

Christina M. Muryn

Mayor

### City of Findlay

Christina M. Muryn, Mayor

### POLICE DEPARTMENT

Robert K. Ring, Chief of Police 318 Dorney Plaza, Room 116 • Findlay, OH 45840 Phone: 419-424-7194 • Fax: 419-424-7296 www.findlayohio.com

June 4, 2021

Honorable Council:

Attached are the Findlay Police Department activity stats for May 2021.

Sincerely,

Robert K. Ring Chief of Police

### FINDLAY POLICE DEPARTMENT

Arrests															
Category															
Detective Division	Catagoni														
City (Law Director)	- Annual Control of the Control of t	Total	AVE	TOTAL	Total	TOLAI	TOLAI	TOLAI	TOTAL	TOLAT	TOTAL	Total	Total	iotai	Total
County   265   1.00   62   38   56   56		_													
		_													
Vice Narcotics   Metrich		_				_									
Narcolic Investigation   47   9.00   15   0   14   8   10	Juvenile	36	7.20	9	4	10	9	4							
Narcolic Investigation   47   9.00   15   0   14   8   10															
Fig. 1. A Property of the prop															
Arrests		47	9.40	15	0	14	8	10							
Charges	Felony	85.E			TO THE	Alegia	110				100.015		OT ST		
Missemanor	Arrests	37	7.40	3	6	7	12	9							
Arrests	Charges	74	14.80	5	13	13	21	22							
Charges	Misdemeanor		07 - 0 =												ALC: N
Partor Division	Arrests	1	0.20	0	1	0	0	0							
Partor Division	Charges	0	0.00	0	0	0	0	0							
Patrol Division  Traffic Stops	Drug Talks	0	0.00	0	0	0	0	0							
Traffic Stops															
Citations   1,095   219,00   212   193   225   173   222	Patrol Division														
Citations   1,095   219,00   212   193   225   173   222	Traffic Stops	2,209	441.80	644	441	442	336	346							
OVI Acadedents		1,095	219.00	212	193	295	173	222							
Non-Injury	OVI	_		16	10	22	12	20							
Non-Injury		100	-		3440	4600	3 - 7	4	91.12		4 19	De la la		100	
Injury   Complaints	The state of the s	317	63.40	55	62	85	51	64							
Compaints															
Monicide			15.00	No.	- 5,45			10000	6				Eq.	N	lolla
Robbery		0	0.00	0	0	0	0	0							
Assault 196 39.20 32 33 41 50 40															-
Sex Offenses		_													
Unlawful Entry			_			_	_			-					
Theft/Fraud/Shoplifting		+				_		_		-			-		
Motor Vehicle Theft		_						_					_		
Arson		_													
Criminal Damage/Vandalism		_		_											
Domestic Dispute   334   66.80   60   61   73   64   76		_	_			_	_	_		-					
Alcohol/Drug 232 46.40 40 37 44 53 58		104	_	26	_	_									
Warrants Served         433         86.60         93         76         91         99         74 <t< td=""><td>Domestic Dispute</td><td>334</td><td>66.80</td><td>60</td><td>61</td><td>73</td><td>64</td><td>76</td><td></td><td></td><td></td><td></td><td></td><td></td><td></td></t<>	Domestic Dispute	334	66.80	60	61	73	64	76							
Arrests         836         167.20         163         148         182         175         168         6         7         7         7         7         7         7         7         7         7         7         7         7         7         7         8 <td>Alcohol/Drug</td> <td>232</td> <td>46.40</td> <td>40</td> <td>37</td> <td>44</td> <td>53</td> <td>58</td> <td></td> <td></td> <td></td> <td></td> <td></td> <td></td> <td></td>	Alcohol/Drug	232	46.40	40	37	44	53	58							
Reports Generated   12,786   2557.20   2,489   2,344   2,701   2,550   2,702	Warrants Served	433	86.60	93	76	91	99	74							
School Walk Thru/Public Relation   192   38.40   11   33   54   50   44	Arrests	836	167.20	163	148	182	175	168							
Special Assignment Unit	Reports Generated	12,786	2557.20	2,489	2,344	2,701	2,550	2,702							
Special Assignment Unit	School Walk Thru/Public Relation	192	38.40	11	33	54	50	44							
Events         0         0.00         0											-				
Arrests 0 0 0.00 0 0 0 0 0 0 0 0 0 0 0 0 0 0 0	Special Assignment Unit														
Traffic Citations 0 0.00 0 0 0 0 0 0 0 0 0 0 0 0 0 0 0 0	Events	0	0.00	0	0	0	0	0							
Traffic Citations         0         0.00         0	Arrests	0	0.00	0	0	0	0	0							
Traffic Warning 0 0.00 0 0 0 0 0 0 0 0 0 0 0 0 0 0 0 0	Traffic Citations	0	0.00	. 0	0	0	Ö	0							
OVI         0         0.00         0 <td></td> <td>0</td> <td></td> <td>0</td> <td>0</td> <td>0</td> <td>0</td> <td>0</td> <td></td> <td></td> <td></td> <td></td> <td></td> <td></td> <td></td>		0		0	0	0	0	0							
Minor Misdemeanor Citations         0         0.00         0 <th< td=""><td></td><td>1 —</td><td></td><td>0</td><td>0</td><td>0</td><td>0</td><td>0</td><td></td><td></td><td></td><td></td><td></td><td></td><td></td></th<>		1 —		0	0	0	0	0							
Warrants Served         0         0.00         0		<del></del>	_	_	_	_									
Alcohol/Drug Offenses		+				_	_	_							
Weapons Offenses         0         0.00         0		1	_		_	_	_	_							
Cases Referred for Charges       0       0.00       0 <t< td=""><td></td><td>_</td><td>_</td><td>_</td><td>_</td><td>+</td><td></td><td></td><td></td><td>_</td><td></td><td></td><td></td><td></td><td></td></t<>		_	_	_	_	+				_					
Surveillance Details         0         0.00         0		1				+	_			1		1			
Municipal Court         Value		+	_		-	_		_		_					
Municipal Court           Papers Processed         1,240         248.00         203         244         287         271         235         Security Hours           Paper Service Hours         580         116.00         103         115         125         112         115         11		+	_	_	<del>                                     </del>	+		_	_	+					-
Papers Processed       1,240       248.00       203       244       287       271       235       9       9       9       9       116.00       103       115       125       115 <td>Assists to other PD Divisions</td> <td>0</td> <td>0.00</td> <td>0</td> <td>0</td> <td>] 0</td> <td>0</td> <td>0</td> <td></td> <td></td> <td>1</td> <td></td> <td></td> <td></td> <td></td>	Assists to other PD Divisions	0	0.00	0	0	] 0	0	0			1				
Papers Processed       1,240       248.00       203       244       287       271       235       9       9       9       9       116.00       103       115       125       115 <td>advertational Courts</td> <td></td>	advertational Courts														
Paper Service Hours         580         116.00         103         115         125         122         115		Τ.	Γ							1	Γ	T	1	-	
Security Hours         269         53.80         61         49         53         52         54         Security Hours         1         0.20         1         0		1		<del>                                     </del>		+	_	_			-	-			
Prisoners To/From Court         1         0.20         1         0         0         0         0         0           Miles Driven         3,839         767.80         620         769         926         726         798         98         79         74.40         77         74.40         77         74.40         77         74.40         77         74.40         74		+	1	<del>                                     </del>		+	<del>+</del>	_		-					
Miles Driven     3,839     767.80     620     769     926     726     798       Summons     372     74.40     68     79     87     61     77		1		-		1	_					-	-		
Summons 372 74.40 68 79 87 61 77		1		_	_	_	_								
	Miles Driven	3,839	767.80	620	769	+	726								
Overtime Hours 3 0.60 0 1 2 0 0	Summons	372	74.40	68	79	+	61	77							
	Overtime Hours	3	0.60	0	1	2	0	0							



### **AUDITOR'S OFFICE**

318 Dorney Plaza, Room 313
Findlay, OH 45840-3346
Telephone: 419-424-7101 • Fax: 419-424-7866
www.findlayohio.com

JIM STASCHIAK II
CITY AUDITOR

Wednesday, June 02, 2021

The Honorable Council Findlay, Ohio

Council Members,

A set of summary financial reports for the prior month include:

Summary of Year-To-Date Information as of May 31st, 2021 Financial Snapshot for General Fund as of May 31st, 2021 Open Projects Report as of May 31st, 2021 Cash & Investments as of May 31st, 2021

Respectfully Submitted,

Jim Staschiak I

City Auditor

### CITY OF FINDLAY SUMMARY OF YEAR-TO-DATE INFORMATION AS OF MAY 31, 2021

			ANNUAL						
	<b>EXPENDITURE</b>	Y-T-D	Y-T-D	REVENUE	Y-T-D	Y-T-D			
	BUDGET	EXPENSED	%	BUDGET	RECEIVED	<u>%</u>			
COUNCIL	202,147	82,155	40.60/	2.250	000				
MAYOR'S OFFICE	334,649	•	40.6%	3,250	800	24.6%			
	•	143,979	43.0%	3,000	4,571	152.4%			
AUDITOR'S OFFICE	753,427	253,926	33.7%	401,420	229	0.1%			
TREASURER'S OFFICE	22,594	14,463	64.0%	-	-	0.0%			
LAW DIRECTOR	707,202	268,767	38.0%	128,289	63,422	49.4%			
MUNICIPAL COURT	2,506,314	946,434	37.8%	1,298,090	669,990	51.6%			
CIVIL SERVICE OFFICE	153,224	52,683	34.4%	25,000	8,274	33.1%			
PLANNING & ZONING	153,009	83,560	54.6%	-	-	0.0%			
COMPUTER SERVICES	621,885	250,009	40.2%	562,499	571,917	101.7%			
GENERAL EXPENSE	2,678,658	1,201,798	44.9%	- A. 12	-	0.0%			
GENERAL REVENUE	-	-	0.0%	20,733,444	9,912,439	47.8%			
POLICE DEPARTMENT	8,650,412	3,163,876	36.6%	668,020	366,110	54.8%			
DISASTER SERVICES	61,114	46,246	75.7%	-	-	0.0%			
FIRE DEPARTMENT	7,865,369	3,019,380	38.4%	319,500	51,520	16.1%			
DISPATCH CENTER	1,246,587	496,228	39.8%	45,000	45,000	100.0%			
SAFETY DIRECTOR	117,424	40,076	34.1%		-	0.0%			
HUMAN RESOURCES	152,821	56,391	36.9%	-	_	0.0%			
SERVICE DIRECTOR	162,260	23,163	14.3%	_	_	0.0%			
ENGINEERING OFFICE	884,969	312,258	35.3%	113,050	37,274	33.0%			
PUBLIC BUILDING	489,260	134,529	27.5%	-	52	#DIV/0!			
ZONING	379,702	111,004	29.2%	78,900	28,455	36.1%			
PARK MAINTENANCE	1,224,174	429,427	35.1%	122,220	92,918	76.0%			
RESERVOIR RECREATION	13,775	1,913	13.9%	-	-	Ö.0%			
RECREATION MAINTENANCE	128,635	18,303	14.2%	48,435	48,435	100.0%			
RECREATION FUNCTIONS	948,147	300,923	31.7%	640,300	236,618	37.0%			
CEMETERY DEPARTMENT	458,618	144,988	31.6%	1,446,300	78,676	5.4%			
TOTAL GENERAL FUND		11,596,479	37.5%	26,636,717	12,216,701	45.9%			

CONTINUED ON REVERSE

	EXPENDITURE	Y-T-D	Y-T-D	ANNUAL REVENUE	Y-T-D	Y-T-D
	BUDGET	EXPENSED	%	BUDGET	RECEIVED	%
	DUDGEI	EALENSED	70	DODGET	RECEIVED	70
SCM&R STREETS	3,141,768	1,133,907	36.1%	2,975,200	1,453,133	48.8%
TRAFFIC-SIGNALS	569,895	212,702	37.3%	85,000	85,049	100.1%
TOTAL SCM&R FUND	3,711,663	1,346,609	36.3%	3,060,200	1,538,182	50.3%
SCM&R HIWAYS	173,135	113,318	65.5%	203,000	79,625	39.2%
TOTAL SCM&R HIWAYS FUND	173,135	113,318	65.5%	203,000	79,625	39.2%
AIRPORT OPERATIONS	1,167,391	372,374	31.9%	979,514	524,945	53.6%
TOTAL AIRPORT FUND	1,167,391	372,374	31.9%	979,514	524,945	53.6%
WATER TREATMENT	3,578,201	931,508	26.0%	12,000	6,453	53.8%
WATER DISTRIBUTION	1,770,339	632,076	35.7%	126,400	78,452	62.1%
UTILITY BILLING	1,152,038	369,861	32.1%	8,049,812	3,455,683	42.9%
SUPPLY RESERVOIR	624,900	122,301	19.6%	19,878	23,224	116.8%
TOTAL WATER FUND	7,125,478	2,055,745	28.9%	8,208,090	3,563,811	43.4%
SANITARY SEWER MAINT	1,151,745	357,133	31.0%	400	1,291	322.7%
STORMWATER MAINT	753,841	73,936	9.8%	794,844	328,931	41.4%
WATER POLLUTION CONTROL	3,305,076	1,420,099	43.0%	8,871,300	3,622,545	40.8%
TOTAL SEWER FUND	5,210,662	1,851,168	35.5%	9,666,544	3,952,767	40.9%
PARKING	97,476	40,293	41.3%	83,828	32,915	39.3%
TOTAL PARKING FUND	97,476	40,293	41.3%	83,828	32,915	39.3%
SWIMMING POOL	127,129	9,152	7.2%	117,520	117,520	100.0%
TOTAL SWIMMING POOL FUND	127,129	9,152	7.2%	117,520	117,520	100.0%
CIT ADMINISTRATION	17,566,825	8,385,644	47.7%	21,680,000	12,816,187	59.1%
TOTAL CIT FUND	17,566,825	8,385,644	47.7%	21,680,000	12,816,187	59.1%

### **GENERAL FUND REVENUES & EXPENSES**

Prior Year Ending Cash Balance – Unappropriated Revenue and Receipts Projection General Fund

Expenses Appropriated General Fund (assumes \$0.00 returned by departments)

\$ 16,657,732 25,485,886

\$ (30,663,430)

**POSSIBLE** 

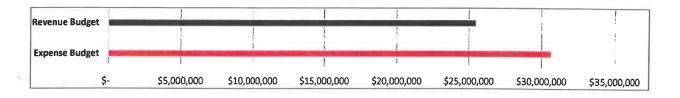
### **BUDGETED OPERATIONAL SURPLUS/(DEFICIT)**

(\$5,177,544)

LIKELY

#### **BUDGETED UNENCUMBERED YEAR END GENERAL FUND BALANCE**

\$ 11,480,189



### **MONITORING INTANGIBLE / ANTICIPATED ITEMS**

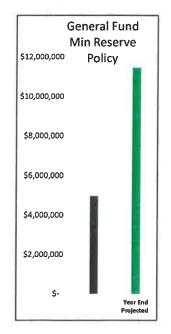
Revenue Differential +/(-)

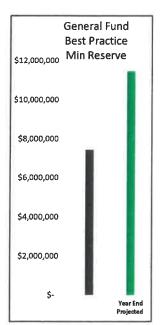
Expense Differential + / ( - )


2020 Proposed Capital Improvments Plan General Fund Dollars


Fund Subsidies + / ( - )

		Year End Projected	Over/(Short)
\$ 4,965,818	\$	11,480,189	\$6,514,371
\$ 7,448,727	\$	11,480,189	\$4,031,462
\$ 1,500,000	\$	1,500,000	\$0
\$ 1,000,000	\$	852,912	(\$147,088)
\$ 1,333,771	\$	1,261,403	\$72,368
\$ \$	\$ 7,448,727 \$ 1,500,000 \$ 1,000,000	\$ 7,448,727 \$ \$ 1,500,000 \$ \$ 1,000,000 \$	\$ 4,965,818 \$ 11,480,189 \$ 7,448,727 \$ 11,480,189 \$ 1,500,000 \$ 1,500,000 \$ 1,000,000 \$ 852,912



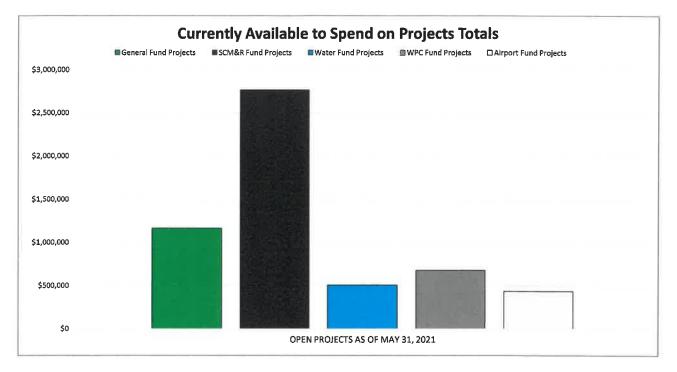






<sup>\*\*</sup> subject to release of prior year audit

### CITY OF FINDLAY OPEN PROJECTS AS OF MAY 31, 2021



		TOTAL	TOTAL	TOTAL	CURRENTLY
PROJECT		APPROPRIATED	EXPENSED	PENDING	AVAILABLE
NUMBER	PROJECT NAME	INCEPTION TO DATE	INCEPTION TO DATE	PURCHASE ORDERS	TO SPEND
31902400	USDOJ CORONAVIRUS	37,181	36,552	629	0
31903500	PD QUICK RESPONSE	50,000	27,194	22,806	-
31903700	2020 PD CIT SUPPORT/EXPANSION	40,000	17,425	_	22,575
31903800	2020 EMORY ADAMS PARKING LOT	10,000	-	-	10,000
31904200	HPD GRANT FY 2021	6,000	-	6,000	-
31912000	PARKER TRAINING ROOM REMODEL	40,000	2,789	19,386	17,825
31912200	21 GIS SYSTEM FUNCTIONALITY GROWTH	10,000	-	-	10,000
31912400	21 BAND SHELL STRUCTURE/ROOF	70,000	-	63,685	6,315
31948200	OHIO 629 - MARATHON	250,000	-	10,000	240,000
31955300	ROWMARK 629 ROADWORK	100,000	1,516	2,234	96,250
31966700	TYLER CASHIERING IMPLEMENTATION	38,500	18,075	20,310	115
31966800	2017 ORC PD REQUIRED TRAINING	39,556	1,102	2,800	35,654
31972900	SALT BARN STRUCTURE	580,000	567,816	3,432	8,752
31976900	2017 CRISIS INTERVENTION TRAINING	6,103	5,772	-	331
31977900	PUBLIC SAFETY SOFTWARE SYSTEM	731,770	631,798	-	99,972
31980800	ORC PD REQUIRED TRAINING	29,320	28,583	-	737
31983000	VHF RADIO SYSTEM	604,077	574,956	2,521	26,600
31990400	DISASTER RECOVERY SITE @ CUBE	55,000	21,151	500	33,349
31993600	KEEP ACTIVE KEEP HEALTHY PROG	100,000	45,920	-	54,080
31993800	RVR GREENTRAIL TO RIVERBEND	216,000	85,060	130,199	741
31994700	MUNI BUILDING HVAC CONTROLLER	245,000	175,114	9,600	60,286
31994900	FIRE STRICT FACILITY	250,000	-	1,000	249,000
31995000	HPD GRANT 2020	14,961	1,323	677	12,961
	GENERAL FUND PROJECTS	3,523,468	2,242,147	295,778	985,542

		TOTAL	TOTAL	TOTAL	CURRENTLY
PROJECT		APPROPRIATED	EXPENSED	PENDING	AVAILABLE
NUMBER	PROJECT NAME	INCEPTION TO DATE	INCEPTION TO DATE	PURCHASE ORDERS	TO SPEND
5 <u>_</u>					
32542300	OIL DITCH CLEANING	20,000	-	-	20,000
32549500	HOWARD RUN DITCH CLEANING	6,000	-	-	6,000
32593900	COUNTRY CLUB DR SLOPE REHAB	332,731	233,576	-	99,155
32800200	20 STREET PREV MAINT PROGRAM	675,000	578,941	45,254	50,806
32801100	E SANDUSKY CORRIDOR/SAFETY	50,000	35,370	-	14,630
32801400	ODOT FY21 RESURFACING	705,043	110,324	413,954	180,765
32801500	CROSSING LIGHT IMPROVEMENT	15,000	13,247	832	921
32803100	MLK PWKY IMPROVEMENTS	1,419,467	15,800	1,388,096	15,571
32803300	STATE & MARKLE RECONSTRUCTION	20,000	7,766	8,984	3,250
32810400	21 STREET PREV MAINTENANCE	350,000	14,864	84,682	250,454
32810900	21 STREET RESURFACING	1,250,500	373,595	244,554	632,351
32811000	WEST MAIN CROSS CORRIDOR STUDY	500	- 206	-	294
32811100	175/CR99 INTERCHANGE PID 10237	420,000	420,000	-	-
32811500	2021 CITY SIDEWALKS/RAMPS	50,000	-	-	50,000
32842500	BLANCHARD/6TH TRAN ALT PLAN	31,000	13,211	-	17,789
32852700	W SANDUSKY/WESTERN AVENUE	190,000	40,448	72,798	76,754
32864600	CR212/CR236 WIDENING	140,000	86,592	51,026	2,383
32872100	S MAIN/LINCOLN INTERSECTION	125,000	72,998	-	52,002
32872800	S MAIN/MAIN CROSS INTERSECTION	125,000	69,424	_	55,576
32873100	S MAIN/ SANDUSKY INTERSECTION	125,000	69,036	_	55,964
32876000	BLANCHARD/LINCOLN BIKE LANE	3,471,500	2,001,551	521,560	948,389
32884500	ODOT FY20 RESURF PID100184	2,101,451	2,000,009	70,133	31,309
32894300	LOGAN AVE PH3 CDBG	794,233	19,742	645,000	129,491
32894500	2020 RESURFACING	1,251,000	1,094,567	83,312	73,121
2203 1000	SCM&R FUND PROJECTS		7,271,266	3,630,184	2,766,975
			, ,	, ,	
35202300	AIP-28 REHAB TAXIWAY A	432,624	-	44,300	388,324
35210500	AIRPORT NORTH APRON REHAB	100,000	7,330	90,970	1,700
35211400	AIRPORT UST CORRECTIVE ACTION	50,000	-	19,400	30,600
35293200	AIP-27 RUNWAY 7/25 REHAD CRACK SEAL	139,183	24,987	108,383	5,813
35293400	AIP-27 REHAB TAXIWAY A - DESIGN	59,000	51,306		7,694
	AIRPORT FUND PROJECTS	780,807	83,623	263,053	434,131

		TOTAL	TOTAL	TOTAL	CURRENTLY
PROJECT		APPROPRIATED	EXPENSED	PENDING	AVAILABLE
NUMBER	PROJECT NAME	INCEPTION TO DATE	INCEPTION TO DATE	PURCHASE ORDERS	TO SPEND
35500500	CHAPEL DR STORM SEWER	95,000	8,265	69,856	16,879
35510200	HARRISON AVENUE STORM DRAINAGE	25,000	-	500	24,500
35510300	LAKE CASCADES STORM PUMP STATION	50,000	-	42,500	7,500
35592300	CIMARRON COURT DRAINAGE	95,000	51,061	11,711	32,228
35600100	2020 SEWER TELEVISING	681,100	429,699	232,533	18,868
35600600	20 SEWER & MANHOLE LINING	348,500	3,061	304,252	41,187
35601000	2020 MANHOLE ADJUSTMENT	75,000	32,891	41,651	458
35601200	BLUE BONNET/BITTERSWEET SAN	562,625	21,009	486,340	55,276
35601300	WPC CLARIFIER 3&4 REHAB	20,000	12,000	5,500	2,500
35603400	NORTHSIDE SWR TELEVISE & LINE	297,500	267	69,930	227,303
35610600	21 SEWER & MANHOLE LINING	5,000	-	500	4,500
35610700	2021 COMBINED SEWER OVERFLOW	40,000	-	-	40,000
35610800	2021 SEWER TELEVISING	5,000	-	500	4,500
35611200	SEWER TRUCK BAY/ADMIN ROOF REP	60,000	-	_	60,000
35611600	SPRINGLAKE SANITARY UPGRADE	25,000	-	_	25,000
35674500	LTCP EVALUATION STUDY	340,000	318,490	220	21,290
35675000	SANITARY SEWER CR 212	45,000	7,269	731	37,000
35681100	2018 ANNUAL SEWER TELEVISING	150,000	142,851	_	7,149
35691400	19 SEWER TELEVISING	300,000	296,979	_	3,021
35691700	MADISON & MONROE	568,800	185,216	335,549	48,035
35691900	WEST MAIN CROSS SAN SEWER	20,000	18,891	1,109	-
	SEWER FUND PROJECTS		1,527,950	1,603,381	677,194
		, ,	,		
35700900	2020 WATER VALVE ADJUSTMENT	10,000	62	938	9,000
35702700	PENROSE PUBLIC INFRA RLF G	71,150	50,348	14,346	6,457
35710100	RECTOR AVENUE WATERLINE REPLACE	500	-	-	500
35711300	EAST & E MAIN CROSS WATERLINE	50,000	-	~	50,000
35781800	WTP SCADA SYSTEM UPGRADES	585,600	93,666	473,950	17,984
35781900	WATER ASSET MGT OEPA MSTR	350,000	45,000	500	304,500
35782200	UB OFFICE RENOVATIONS	10,000	6,515	-	3,485
35782600	WTP & RES SECURITY CAMERAS	150,000	37,272	68,497	44,231
35782800	RESERVOIR TRANSFER LINE REHAB	20,000	167	-	19,833
35783300	WATER METER SYSTEM REPLACE	1,267,622	154	1,267,468	0
35790800	WTP CO2 TANKS REPLACEMENT	50,000	-	-	50,000
35794400	LARGE METER TESTING CALIBRAT	95,625	95,625	_	
	WATER FUND PROJECTS		328,808	1,825,699	505,990

		TOTAL	TOTAL	TOTAL	CURRENTLY
PROJECT		APPROPRIATED	EXPENSED	PENDING	AVAILABLE
NUMBER	PROJECT NAME	INCEPTION TO DAT	E INCEPTION TO DATE	PURCHASE ORDERS	TO SPEND

THIS PAGE LEFT BLANK INTENTIONALLY.

# CITY OF FINDLAY CASH & INVESTMENTS AS OF MAY 31, 2021

AMOUNT	DESCRIPTION AND RATE	BANK/FIRM
\$ 1,024,000.00	STAR OHIO @ 0.080%	
123,504.26	STAR OHIO @ 0.080%	
24,003,500.00	STAR OHIO @ 0.080%	
1,528,201.75	STAR OHIO @ 0.080%	
36,505,000.00	SAVINGS ACCOUNT	FIFTH THIRD BANK
245,000.00	CERTIFICATE OF DEPOSIT @ 0.350%	WATERFORD BANK
245,000.00	CERTIFICATE OF DEPOSIT @ 0.200%	FIRST NATIONAL BANK
245,000.00	CERTIFICATE OF DEPOSIT @ 0.250%	PREMIER BANK
\$63,919,206.01	INVESTMENT TOTAL	
2,913,754.00	5/3 BANK ACCOUNT BALANCE	
<u> </u>	ACCRUED INVESTMENT INTEREST	
\$66,832,960.01	TOTAL CASH & INVESTMENTS	

# UNAPPROPRIATED FUND BALANCES (CURRENT CASH BALANCES ON REVERSE)

GENERAL	\$ 11,480,188
SCM&R	523,705
SCM&R HIWAY	322,638
SEVERANCE PAYOUT RESERVE	961,916
AIRPORT	234,549
WATER	6,387,695
SEWER	7,656,999
STORMWATER	2,657,473
PARKING	54,542
CIT ADMINISTRATION	688,277
CIT CAPITAL IMPROVEMENT	2,631,627

#### CITY OF FINDLAY

### BREAKDOWN OF TOTAL CASH & INVESTMENTS BY FUND AS OF MAY 31, 2021

Sig.820,337.94   General Fund Restricted Rainy Day		
1,453,660.15   General Fund Projects	\$19,820,337.94	General Fund
1,326,805.62   SCM&R Fund Projects   County Permissive License Fund		
4,199,837.95 SCM&R Fund Projects County Permissive License Fund 261,970.78 State Highway Fund 212.57 Law Enforcement Trust Fund 4,061.87 Drug Law Enforcement Trust Fund 312,708.23 ID Alcohol Treatment Fund 67,450.54 Enforcement & Education Fund 692,398.60 Court Special Projects Fund 146,616.24 Court Computerization Fund 2,109.56 METRICH Drug Law Enforcement Trust Fund 147,137.97 Alcohol Monitoring Fund 156,959.39 Mediation Fund 20,666.16 Legal Research Fund 1,215,250.13 Severance Payout Fund Coronavirus Relief Fund 542,178.38 Debt Service Fund 20,284.29 CR 236 TIF Fund 814,208.63 Municipal Court Improvemement Fund 573,967.87 Airport Fund 152,274.22 Airport Fund Projects 8,242,958.92 Water Fund Projects 8,242,958.92 Water Fund Restricted 2,216,687.29 Water Fund Restricted 2,216,687.29 Water Fund Restricted 2,216,687.29 Water Fund Restricted 2,311,265.54 Sewer Fund Restricted 29,31,265.54 Sewer Fund Projects 124,118.32 Swimming Pool Fund Parking Fund Projects 124,118.32 Swimming Pool Fund Swimming Pool Fund Projects 124,118.32 Swimming Pool Fund Swimming Pool Fund Projects 124,118.32 Swimming Pool Fund Swimming Pool Fund Projects 125,56.49 Internal Service Central Stores Fund 1,026,078.92 Internal Service Workers Comp Fund 1,026,078.92 Internal Service Workers		_
County Permissive License Fund 261,970.78 State Highway Fund 212.57 Law Enforcement Trust Fund 4,061.87 Drug Law Enforcement Trust Fund 312,708.23 ID Alcohol Treatment Fund 67,450.54 Enforcement & Education Fund 692,398.60 Court Special Projects Fund 146,616.24 Court Computerization Fund 2,109.56 METRICH Drug Law Enforcement Trust Fund 147,137.97 Alcohol Monitoring Fund 156,959.39 Mediation Fund 20,666.16 Legal Research Fund 20,666.16 Legal Research Fund 20,284.29 CR 236 TIF Fund 814,208.63 Municipal Court Improvemement Fund 573,967.87 Airport Fund 152,274.22 Airport Fund Projects 8,242,958.92 Water Fund 920,967.05 Water Fund Restricted 2,216,687.29 Water Fund Projects 6,606,311.23 Sewer Fund Restricted 2,216,687.29 Water Fund Projects 6,231,265.54 Sewer Fund Restricted 29,31,265.54 Sewer Fund Projects 124,118.32 Swimming Pool Fund Swimming Pool Fund 1,026,078.92 Internal Service Central Stores Fund 156,418.65 Fire Pension Fund 156,418.65 Fire Pension Fund 156,418.65 Fire Pension Fund 1,540,382.33 Cemetery Trust Fund 285,487.71 Tax Collection Agency Fund 1,540,382.33 Cemetery Trust Fund 38,875.71 Guaranteed Deposits - Special Assessments Sidewalks Fund		
261,970.78 State Highway Fund 212.57 Law Enforcement Trust Fund 4,061.87 Drug Law Enforcement Trust Fund 312,708.23 ID Alcohol Treatment Fund 674,50.54 Enforcement & Education Fund 692,398.60 Court Special Projects Fund 146,616.24 Court Computerization Fund 2,109.56 METRICH Drug Law Enforcement Trust Fund 147,137.97 Alcohol Monitoring Fund 147,137.97 Alcohol Monitoring Fund 120,666.16 Legal Research Fund 1,215,250.13 Severance Payout Fund Coronavirus Relief Fund 542,178.38 Debt Service Fund 20,284.29 CR 236 TIF Fund 814,208.63 Municipal Court Improvemement Fund 573,967.87 Airport Fund Projects 8,242,958.92 Water Fund 920,967.05 Water Fund Restricted 2,216,687.29 Water Fund Restricted 2,216,687.29 Water Fund Restricted 2,216,687.29 Water Fund Restricted 2,031,265.54 Sewer Fund Restricted 5,615,824.56 Sewer Fund Restricted 2,031,265.54 Sewer Fund Projects 124,118.32 Swimming Pool Fund Projects 124,118.32 Swimming Pool Fund Projects 129,254.64 Internal Service Central Stores Fund 1,026,078.92 Internal Service Workers Comp Fund 1,026,078.92 Internal Service Workers Comp Fund 1,026,078.92 Internal Service Workers Comp Fund 1,026,078.92 Internal Service Hood Mitigation 156,418.65 Fire Pension Fund 56,474.75 Unclaimed Monies Fund 285,487.71 Tax Collection Agency Fund 1,540,382.33 Cemetery Trust Fund 158,466.71 Private Trust Fund 285,487.71 Tax Collection Agency Fund 158,466.71 Private Trust Fund 285,261 Assessments Sidewalks Fund 29cial Assessments Sidewalks Fund 29cial Assessments Sidewalks Fund 29cial Assessments Sidewalks Fund 29cial Assessments Sidewalks Fund Projects 21,894.86 Special Assessments Storm Fund	4,199,837.95	SCM&R Fund Projects
212.57 Law Enforcement Trust Fund 4,061.87 Drug Law Enforcement Trust Fund 312,708.23 ID Alcohol Treatment Fund 67,450.54 Enforcement & Education Fund 692,398.60 Court Special Projects Fund 146,616.24 Court Computerization Fund 2,109.56 METRICH Drug Law Enforcement Trust Fund 147,137.97 Alcohol Monitoring Fund 156,959.39 Mediation Fund 20,666.16 Legal Research Fund 20,666.16 Legal Research Fund 20,284.29 CR 236 TIF Fund 814,208.63 Municipal Court Improvemement Fund 573,967.87 Airport Fund 920,967.05 Water Fund Projects 8,242,958.92 Water Fund 920,967.05 Water Fund Restricted 2,216,687.29 Water Fund Restricted 2,216,687.29 Water Fund Restricted 2,216,541.23 Sewer Fund Restricted 2,31,265.54 Sewer Fund Restricted 2,31,265.54 Sewer Fund Projects 124,118.32 Swimming Pool Fund - Parking Fund Projects 124,118.32 Swimming Pool Fund - Swimming Pool Fund 1,026,078.92 Internal Service Workers Comp Fund 1,04,078.92 Internal Service Self Insurance Fund 53,561.79 CIT Fund- Restricted Thood Mitigation 156,418.65 Fire Pension Fund 156,418.65 Fire Pension Fund 156,418.65 Fire Pension Fund 156,418.65 Fire Pension Fund 158,466.71 Tax Collection Agency Fund 1,540,382.33 Cemetery Trust Fund 1,540,382.33 Cemetery Trust Fund 2,59cial Assessments Sidewalks Fund 3,8875.71 Guaranteed Deposits 5,9cial Assessments Sidewalks Fund	-	County Permissive License Fund
4,061.87 Drug Law Enforcement Trust Fund 312,708.23 ID Alcohol Treatment Fund 67,450.54 Enforcement & Education Fund 692,398.60 Court Special Projects Fund 146,616.24 Court Computerization Fund 2,109.56 METRICH Drug Law Enforcement Trust Fund 147,137.97 Alcohol Monitoring Fund 156,959.39 Mediation Fund 173,514.30 Electronic Imaging Fund 20,666.16 Legal Research Fund 1,215,250.13 Severance Payout Fund Coronavirus Relief Fund 542,178.38 Debt Service Fund 20,284.29 CR 236 TIF Fund 814,208.63 Municipal Court Improvemement Fund 573,967.87 Airport Fund Projects 8,242,958.92 Water Fund 920,967.05 Water Fund Restricted 2,216,687.29 Water Fund Restricted 2,216,687.29 Water Fund Restricted 2,031,265.54 Sewer Fund Projects 62,818.08 Parking Fund Parking Fund Parking Fund Parking Fund Swimming Pool Fund Projects 124,118.32 Swimming Pool Fund Projects 114,118.32 Swimming Pool Fund Projects 1156,418.65 Internal Service Central Stores Fund 156,418.65 Internal Service Self Insurance Fund 53,561.79 CIT Fund S3,561.79 CIT Fund-Restricted Capital Improvements CIT Fund-Restricted Flood Mitigation 156,418.65 Fire Pension Fund 156,418.65 Fire Pension Fund 156,418.65 Fire Pension Fund 285,487.71 Tax Collection Agency Fund 1,540,382.33 Cemetery Trust Fund 38,875.71 Guaranteed Deposits Special Assessments Sidewalks Fund Projects	261,970.78	State Highway Fund
312,708.23         ID Alcohol Treatment Fund           67,450.54         Enforcement & Education Fund           692,398.60         Court Special Projects Fund           146,616.24         Court Computerization Fund           2,109.56         METRICH Drug Law Enforcement Trust Fund           147,137.97         Alcohol Monitoring Fund           156,959.39         Mediation Fund           173,514.30         Electronic Imaging Fund           20,666.16         Legal Research Fund           1,215,250.13         Severance Payout Fund           542,178.38         Debt Service Fund           20,284.29         CR 236 TIF Fund           814,208.63         Municipal Court Improvemement Fund           573,967.87         Airport Fund Projects           8,242,958.92         Water Fund Projects           8,242,958.92         Water Fund Restricted           2,216,687.29         Water Fund Restricted           2,216,687.29         Water Fund Projects           66,60,311.23         Sewer Fund Projects           62,818.08         Parking Fund           - Parking Fund Projects           124,118.32         Swimming Pool Fund Projects           129,254.64         Internal Service Central Stores Fund           1,026,078.92	212.57	Law Enforcement Trust Fund
67,450.54 Enforcement & Education Fund 692,398.60 Court Special Projects Fund 146,616.24 Court Computerization Fund 2,109.56 METRICH Drug Law Enforcement Trust Fund 147,137.97 Alcohol Monitoring Fund 156,959.39 Mediation Fund 20,666.16 Legal Research Fund 1,215,250.13 Severance Payout Fund Coronavirus Relief Fund 542,178.38 Debt Service Fund 20,284.29 CR 236 TIF Fund 814,208.63 Municipal Court Improvemement Fund 573,967.87 Airport Fund Projects 8,242,958.92 Water Fund 920,967.05 Water Fund Restricted 2,216,687.29 Water Fund Projects 6,606,311.23 Sewer Fund Restricted 2,031,265.54 Sewer Fund Restricted 2,031,265.54 Sewer Fund Projects 62,818.08 Parking Fund Parking Fund Projects 124,118.32 Swimming Pool Fund Parking Fund Projects 124,118.32 Swimming Pool Fund Swimming Pool Fund Projects 11,026,078.92 Internal Service Central Stores Fund 11,026,078.92 Internal Service Self Insurance Fund 156,418.65 Pire Pension Fund 156,418.65 Fire Pension Fund 156,418.65 Fire Pension Fund 156,474.75 Unclaimed Monies Fund 154,0382.33 Cemetery Trust Fund 158,466.71 Private Trust Fund Special Assessments Pavements Fund Special Assessments Sidewalks Fund Special Assessments Storm Fund	4,061.87	Drug Law Enforcement Trust Fund
692,398.60 Court Special Projects Fund 146,616.24 Court Computerization Fund 2,109.56 METRICH Drug Law Enforcement Trust Fund 147,137.97 Alcohol Monitoring Fund 156,959.39 Mediation Fund 173,514.30 Electronic Imaging Fund 20,666.16 Legal Research Fund 1,215,250.13 Severance Payout Fund Coronavirus Relief Fund 542,178.38 Debt Service Fund 20,284.29 CR 236 TIF Fund 814,208.63 Municipal Court Improvemement Fund 573,967.87 Airport Fund Projects 8,242,958.92 Water Fund 920,967.05 Water Fund Restricted 2,216,687.29 Water Fund Projects 6,606,311.23 Sewer Fund 5615,824.56 Sewer Fund Restricted 2,031,265.54 Sewer Fund Projects 62,818.08 Parking Fund Parking Fund Projects 124,118.32 Swimming Pool Fund Swimming Pool Fund Projects 129,254.64 Internal Service Central Stores Fund 1,026,078.92 Internal Service Workers Comp Fund 1,026,078.92 Internal Service Self Insurance Fund 253,561.79 CIT Fund- Restricted Thood Mitigation 156,418.65 Police Pension Fund 156,418.65 Fire Pension Fund 285,487.71 Tax Collection Agency Fund 1,540,382.33 Cemetery Trust Fund 285,486.71 Private Trust Fund 38,875.71 Guaranteed Deposits Special Assessments Sidewalks Fund Special Assessments Sidewalks Fund Special Assessments Sidewalks Fund Special Assessments Sidewalks Fund Special Assessments Storm Fund	312,708.23	ID Alcohol Treatment Fund
146,616.24 Court Computerization Fund 2,109.56 METRICH Drug Law Enforcement Trust Fund 147,137.97 Alcohol Monitoring Fund 156,959.39 Mediation Fund 173,514.30 Electronic Imaging Fund 20,666.16 Legal Research Fund 1,215,250.13 Severance Payout Fund Coronavirus Relief Fund 542,178.38 Debt Service Fund 20,284.29 CR 236 TIF Fund 814,208.63 Municipal Court Improvemement Fund 573,967.87 Airport Fund Projects 8,242,958.92 Water Fund Projects 8,242,958.92 Water Fund Restricted 20,206,670.5 Water Fund Restricted 2,216,687.29 Water Fund Restricted 2,216,687.29 Water Fund Projects 6,606,311.23 Sewer Fund 5615,824.56 Sewer Fund Restricted 2,2031,265.54 Sewer Fund Projects 62,818.08 Parking Fund Parking Fund Projects 124,118.32 Swimming Pool Fund Projects 124,118.32 Swimming Pool Fund Projects 129,254.64 Internal Service Central Stores Fund 1,026,078.92 Internal Service Workers Comp Fund 1,026,078.92 Internal Service Workers Comp Fund 1,026,078.92 Internal Service Hood Mitigation 156,418.65 Police Pension Fund 156,418.65 Fire Pension Fund 156,418.65 Fire Pension Fund 285,487.71 Tax Collection Agency Fund 1,540,382.33 Cemetery Trust Fund 285,487.71 Tax Collection Agency Fund 1,540,382.33 Cemetery Trust Fund 288,486.71 Private Trust Fund 38,875.71 Guaranteed Deposits Special Assessments Pavements Fund Special Assessments Sidewalks Fund Special Assessments Sidewalks Fund Special Assessments Sidewalks Fund Special Assessments Sidewalks Fund Special Assessments Source Fund	67,450.54	Enforcement & Education Fund
2,109.56 METRICH Drug Law Enforcement Trust Fund 147,137.97 Alcohol Monitoring Fund 156,959.39 Mediation Fund 173,514.30 Electronic Imaging Fund 20,666.16 Legal Research Fund 1,215,250.13 Severance Payout Fund - Coronavirus Relief Fund 542,178.38 Debt Service Fund 20,284.29 CR 236 TIF Fund 814,208.63 Municipal Court Improvemement Fund 573,967.87 Airport Fund 152,274.22 Water Fund Projects 8,242,958.92 Water Fund Restricted 2,216,687.29 Water Fund Projects 6,606,311.23 Sewer Fund Restricted 2,216,687.29 Water Fund Projects 62,818.08 Parking Fund - Parking Fund Projects 62,818.08 Parking Fund Swimming Pool Fund Projects 124,118.32 Swimming Pool Fund Projects 124,118.32 Swimming Pool Fund Projects 11,819,20.36 CIT Fund 53,561.79 CIT Fund 53,561.79 CIT Fund-Restricted Capital Improvements CIT Fund-Restricted Flood Mitigation 156,418.65 Police Pension Fund 156,418.65 Fire Pension Fund 156,418.65 Fire Pension Fund 158,466.71 Tax Collection Agency Fund 158,466.71 Private Trust Fund 158,466.71 Private Trust Fund 59ccial Assessments Sidewalks Fund Projects 11,894.86 Special Assessments Sidewalks Fund Projects 11,894.86 Special Assessments Storm Fund	692,398.60	Court Special Projects Fund
147,137.97 Alcohol Monitoring Fund 156,959.39 Mediation Fund 173,514.30 Electronic Imaging Fund 20,666.16 Legal Research Fund 1,215,250.13 Severance Payout Fund Coronavirus Relief Fund 542,178.38 Debt Service Fund 20,284.29 CR 236 TIF Fund 814,208.63 Municipal Court Improvemement Fund 573,967.87 Airport Fund Projects 8,242,958.92 Water Fund 920,967.05 Water Fund Restricted 2,216,687.29 Water Fund Projects 6,606,311.23 Sewer Fund Restricted 2,216,687.29 Water Fund Projects 62,818.08 Parking Fund Parking Fund Projects 124,118.32 Swimming Pool Fund Swimming Pool Fund Projects 11,162.55 Internal Service Central Stores Fund 1,026,078.92 Internal Service Workers Comp Fund 1,026,078.92 Internal Service Workers Comp Fund 1,026,078.92 Internal Service Workers Comp Fund 1,026,078.91 CIT Fund 53,561.79 CIT Fund-Restricted Capital Improvements CIT Fund-Restricted Flood Mitigation 156,418.65 Fire Pension Fund 156,418.65 Fire Pension Fund 156,418.65 Fire Pension Fund 285,487.71 Tax Collection Agency Fund 1,540,382.33 Cemetery Trust Fund 1,540,382.33 Cemetery Trust Fund 1,540,382.33 Cemetery Trust Fund 1,540,382.33 Cemetery Trust Fund 285,487.71 Guaranteed Deposits Special Assessments Sidewalks Fund Projects 11,894.86 Special Assessments Storm Fund	146,616.24	Court Computerization Fund
156,959.39 Mediation Fund 173,514.30 Electronic Imaging Fund 20,666.16 Legal Research Fund 1,215,250.13 Severance Payout Fund Coronavirus Relief Fund 542,178.38 Debt Service Fund 20,284.29 CR 236 TIF Fund 814,208.63 Municipal Court Improvemement Fund 573,967.87 Airport Fund Projects 8,242,958.92 Water Fund 920,967.05 Water Fund Restricted 2,216,687.29 Water Fund Projects 6,606,311.23 Sewer Fund 5,615,824.56 Sewer Fund Restricted 2,031,265.54 Sewer Fund Projects 62,818.08 Parking Fund Parking Fund Projects 124,118.32 Swimming Pool Fund Projects 124,118.32 Swimming Pool Fund Projects 129,254.64 Internal Service Central Stores Fund 1,026,078.92 Internal Service Workers Comp Fund 1,026,078.92 Internal Service Self Insurance Fund 53,561.79 CIT Fund- Restricted Capital Improvements CIT Fund-Restricted Flood Mitigation Police Pension Fund 156,418.65 Police Pension Fund 156,418.65 Fire Pension Fund 158,466.71 Tax Collection Agency Fund 1,540,382.33 Cemetery Trust Fund 38,875.71 Guaranteed Deposits Poecial Assessments Sidewalks Fund Projects Special Assessments Sidewalks Fund Projects Special Assessments Sidewalks Fund Projects Special Assessments Sidewalks Fund Projects	2,109.56	METRICH Drug Law Enforcement Trust Fund
173,514.30 Electronic Imaging Fund 20,666.16 Legal Research Fund 1,215,250.13 Severance Payout Fund Coronavirus Relief Fund 542,178.38 Debt Service Fund 20,284.29 CR 236 TIF Fund 814,208.63 Municipal Court Improvemement Fund 573,967.87 Airport Fund 152,274.22 Airport Fund Projects 8,242,958.92 Water Fund 920,967.05 Water Fund Restricted 2,216,687.29 Water Fund Projects 6,606,311.23 Sewer Fund 5,615,824.56 Sewer Fund Restricted 2,031,265.54 Sewer Fund Projects 62,818.08 Parking Fund Parking Fund Projects 124,118.32 Swimming Pool Fund Swimming Pool Fund Projects 124,118.32 Swimming Pool Fund Projects 11,026,078.92 Internal Service Central Stores Fund 1,026,078.92 Internal Service Workers Comp Fund 1,026,078.92 Internal Service Workers Comp Fund 1,026,078.91 CIT Fund- Restricted Capital Improvements 156,418.65 Police Pension Fund 156,418.65 Fire Pension Fund 156,474.75 Unclaimed Monies Fund 1,540,382.33 Cemetery Trust Fund 1,540,382.33 Cemetery Trust Fund 38,875.71 Guaranteed Deposits Pocial Assessments Sidewalks Fund Projects Special Assessments Sidewalks Fund Projects 11,894.86 Special Assessments Storm Fund	147,137.97	Alcohol Monitoring Fund
20,666.16 Legal Research Fund  1,215,250.13 Severance Payout Fund  Coronavirus Relief Fund  542,178.38 Debt Service Fund  20,284.29 CR 236 TIF Fund  814,208.63 Municipal Court Improvemement Fund  573,967.87 Airport Fund Projects  8,242,958.92 Water Fund  920,967.05 Water Fund Restricted  2,216,687.29 Water Fund Projects  6,606,311.23 Sewer Fund  5,615,824.56 Sewer Fund Restricted  2,031,265.54 Sewer Fund Projects  62,818.08 Parking Fund  Parking Fund Projects  124,118.32 Swimming Pool Fund Projects  124,118.32 Swimming Pool Fund Projects  10,26,078.92 Internal Service Central Stores Fund  11,026,078.92 Internal Service Self Insurance Fund  53,561.79 CTT Fund- Restricted Capital Improvements  CTT Fund- Restricted Flood Mitigation  156,418.65 Fire Pension Fund  56,474.75 Unclaimed Monies Fund  285,487.71 Tax Collection Agency Fund  1,540,382.33 Cemetery Trust Fund  38,875.71 Guaranteed Deposits  Special Assessments Sidewalks Fund  Special Assessments Sidewalks Fund  Special Assessments Sidewalks Fund Projects  11,894.86 Special Assessments Storm Fund	156,959.39	Mediation Fund
20,666.16 Legal Research Fund  1,215,250.13 Severance Payout Fund  Coronavirus Relief Fund  542,178.38 Debt Service Fund  20,284.29 CR 236 TIF Fund  814,208.63 Municipal Court Improvemement Fund  573,967.87 Airport Fund Projects  8,242,958.92 Water Fund  920,967.05 Water Fund Restricted  2,216,687.29 Water Fund Projects  6,606,311.23 Sewer Fund  5,615,824.56 Sewer Fund Restricted  2,031,265.54 Sewer Fund Projects  62,818.08 Parking Fund  Parking Fund Projects  124,118.32 Swimming Pool Fund Projects  124,118.32 Swimming Pool Fund Projects  10,26,078.92 Internal Service Central Stores Fund  11,026,078.92 Internal Service Self Insurance Fund  53,561.79 CTT Fund- Restricted Capital Improvements  CTT Fund- Restricted Flood Mitigation  156,418.65 Fire Pension Fund  56,474.75 Unclaimed Monies Fund  285,487.71 Tax Collection Agency Fund  1,540,382.33 Cemetery Trust Fund  38,875.71 Guaranteed Deposits  Special Assessments Sidewalks Fund  Special Assessments Sidewalks Fund  Special Assessments Sidewalks Fund Projects  11,894.86 Special Assessments Storm Fund	173,514.30	Electronic Imaging Fund
1,215,250.13 Severance Payout Fund Coronavirus Relief Fund 542,178.38 Debt Service Fund 20,284.29 CR 236 TIF Fund 814,208.63 Municipal Court Improvemement Fund 573,967.87 Airport Fund Projects 8,242,958.92 Water Fund Projects 8,242,958.92 Water Fund Projects 6,606,311.23 Sewer Fund 5,615,824.56 Sewer Fund Restricted 2,031,265.54 Sewer Fund Projects 62,818.08 Parking Fund Parking Fund Projects 124,118.32 Swimming Pool Fund Projects 29,254.64 Internal Service Central Stores Fund 1,026,078.92 Internal Service Workers Comp Fund 1,026,078.92 Internal Service Self Insurance Fund 3,181,920.36 CTF Fund 53,561.79 CTF Fund-Restricted Capital Improvements CTT Fund-Restricted Flood Mitigation 156,418.65 Fire Pension Fund 1,540,382.33 Cemetery Trust Fund 1,540,382.33 Cemetery Trust Fund 2,5pecial Assessments Sidewalks Fund Special Assessments Sidewalks Fund Projects 11,894.86 Special Assessments Storm Fund		
- Coronavirus Relief Fund  542,178.38 Debt Service Fund  20,284.29 CR 236 TIF Fund  814,208.63 Municipal Court Improvemement Fund  573,967.87 Airport Fund  152,274.22 Airport Fund Projects  8,242,958.92 Water Fund  920,967.05 Water Fund Restricted  2,216,687.29 Water Fund Projects  6,606,311.23 Sewer Fund  5,615,824.56 Sewer Fund Restricted  2,031,265.54 Sewer Fund Projects  62,818.08 Parking Fund  - Parking Fund Projects  124,118.32 Swimming Pool Fund  Swimming Pool Fund Projects  129,254.64 Internal Service Central Stores Fund  1,026,078.92 Internal Service Workers Comp Fund  1,026,078.92 Internal Service Self Insurance Fund  53,561.79 CIT Fund  53,561.79 CIT Fund- Restricted Capital Improvements  - CIT Fund-Restricted Flood Mitigation  156,418.65 Police Pension Fund  156,418.65 Fire Pension Fund  56,474.75 Unclaimed Monies Fund  285,487.71 Tax Collection Agency Fund  1,540,382.33 Cemetery Trust Fund  38,875.71 Guaranteed Deposits  - Special Assessments Pavements Fund  - Special Assessments Sidewalks Fund  - Special Assessments Sidewalks Fund Projects  11,894.86 Special Assessments Storm Fund		_
20,284.29 CR 236 TIF Fund 814,208.63 Municipal Court Improvemement Fund 573,967.87 Airport Fund 152,274.22 Airport Fund Projects 8,242,958.92 Water Fund Restricted 920,967.05 Water Fund Projects 6,606,311.23 Sewer Fund 5,615,824.56 Sewer Fund Restricted 2,031,265.54 Sewer Fund Projects 62,818.08 Parking Fund Parking Fund Projects 124,118.32 Swimming Pool Fund Swimming Pool Fund Swimming Pool Fund Projects 114,118.32 Internal Service Central Stores Fund 110,26,078.92 Internal Service Workers Comp Fund 1,026,078.92 Internal Service Self Insurance Fund 53,561.79 CIT Fund- Restricted Capital Improvements CIT Fund-Restricted Flood Mitigation 156,418.65 Fire Pension Fund 156,474.75 Unclaimed Monies Fund 285,487.71 Tax Collection Agency Fund 1,540,382.33 Cemetery Trust Fund 1,540,382.33 Cemetery Trust Fund 1,540,382.33 Cemetery Trust Fund 1,540,382.33 Cemetery Trust Fund 2,59cial Assessments Pavements Fund Special Assessments Sidewalks Fund Special Assessments Sidewalks Fund Special Assessments Sidewalks Fund Projects 11,894.86 Special Assessments Storm Fund	-	•
20,284.29 CR 236 TIF Fund 814,208.63 Municipal Court Improvemement Fund 573,967.87 Airport Fund 152,274.22 Airport Fund Projects 8,242,958.92 Water Fund Restricted 920,967.05 Water Fund Projects 6,606,311.23 Sewer Fund 5,615,824.56 Sewer Fund Restricted 2,031,265.54 Sewer Fund Projects 62,818.08 Parking Fund Parking Fund Projects 124,118.32 Swimming Pool Fund Swimming Pool Fund Swimming Pool Fund Projects 114,118.32 Internal Service Central Stores Fund 110,26,078.92 Internal Service Workers Comp Fund 1,026,078.92 Internal Service Self Insurance Fund 53,561.79 CIT Fund- Restricted Capital Improvements CIT Fund-Restricted Flood Mitigation 156,418.65 Fire Pension Fund 156,474.75 Unclaimed Monies Fund 285,487.71 Tax Collection Agency Fund 1,540,382.33 Cemetery Trust Fund 1,540,382.33 Cemetery Trust Fund 1,540,382.33 Cemetery Trust Fund 1,540,382.33 Cemetery Trust Fund 2,59cial Assessments Pavements Fund Special Assessments Sidewalks Fund Special Assessments Sidewalks Fund Special Assessments Sidewalks Fund Projects 11,894.86 Special Assessments Storm Fund	542,178,38	Debt Service Fund
814,208.63 Municipal Court Improvemement Fund 573,967.87 Airport Fund 152,274.22 Airport Fund Projects 8,242,958.92 Water Fund 920,967.05 Water Fund Restricted 2,216,687.29 Water Fund Projects 6,606,311.23 Sewer Fund 5,615,824.56 Sewer Fund Restricted 2,031,265.54 Sewer Fund Projects 62,818.08 Parking Fund Parking Fund Projects 124,118.32 Swimming Pool Fund Swimming Pool Fund Projects 124,118.32 Internal Service Central Stores Fund 1,026,078.92 Internal Service Workers Comp Fund 1,026,078.92 Internal Service Self Insurance Fund 53,561.79 CIT Fund 63,561.79 CIT Fund-Restricted Capital Improvements CIT Fund-Restricted Flood Mitigation 156,418.65 Police Pension Fund 156,474.75 Unclaimed Monies Fund 285,487.71 Tax Collection Agency Fund 1,540,382.33 Cemetery Trust Fund 1,540,382.33 Cemetery Trust Fund 1,540,382.33 Cemetery Trust Fund 285,466.71 Private Trust Fund 285,466.71 Guaranteed Deposits Special Assessments Sidewalks Fund Special Assessments Sidewalks Fund Projects 11,894.86 Special Assessments Storm Fund	- *	
573,967.87 Airport Fund 152,274.22 Airport Fund Projects 8,242,958.92 Water Fund 920,967.05 Water Fund Restricted 2,216,687.29 Water Fund Projects 6,606,311.23 Sewer Fund 5,615,824.56 Sewer Fund Restricted 2,031,265.54 Sewer Fund Projects 62,818.08 Parking Fund Parking Fund Projects 124,118.32 Swimming Pool Fund Swimming Pool Fund Projects 129,254.64 Internal Service Central Stores Fund 1,026,078.92 Internal Service Self Insurance Fund 53,561.79 CIT Fund CIT Fund-Restricted Capital Improvements CIT Fund-Restricted Flood Mitigation 156,418.65 Police Pension Fund 156,418.65 Fire Pension Fund 285,487.71 Tax Collection Agency Fund 1,540,382.33 Cemetery Trust Fund 158,466.71 Private Trust Fund 28 Special Assessments Pavements Fund Special Assessments Sidewalks Fund Projects 11,894.86 Special Assessments Storm Fund	•	Municipal Court Improvement Fund
152,274.22 Airport Fund Projects 8,242,958.92 Water Fund 920,967.05 Water Fund Restricted 2,216,687.29 Water Fund Projects 6,606,311.23 Sewer Fund 5,615,824.56 Sewer Fund Restricted 2,031,265.54 Sewer Fund Projects 62,818.08 Parking Fund Parking Fund Projects 124,118.32 Swimming Pool Fund Swimming Pool Fund Projects 129,254.64 Internal Service Central Stores Fund 1,026,078.92 Internal Service Workers Comp Fund 1,026,078.92 Internal Service Self Insurance Fund 53,561.79 CIT Fund-Restricted Capital Improvements CIT Fund-Restricted Flood Mitigation 156,418.65 Police Pension Fund 156,418.65 Fire Pension Fund 156,474.75 Unclaimed Monies Fund 285,487.71 Tax Collection Agency Fund 1,540,382.33 Cemetery Trust Fund 1,540,382.33 Cemetery Trust Fund 38,875.71 Guaranteed Deposits Poecial Assessments Sidewalks Fund Special Assessments Sidewalks Fund Special Assessments Sidewalks Fund Special Assessments Sidewalks Fund Projects 11,894.86 Special Assessments Storm Fund	-	-
8,242,958.92 Water Fund 920,967.05 Water Fund Restricted 2,216,687.29 Water Fund Projects 6,606,311.23 Sewer Fund 5,615,824.56 Sewer Fund Restricted 2,031,265.54 Sewer Fund Projects 62,818.08 Parking Fund Parking Fund Projects 124,118.32 Swimming Pool Fund Projects 124,118.32 Swimming Pool Fund Projects 129,254.64 Internal Service Central Stores Fund 712,162.55 Internal Service Workers Comp Fund 1,026,078.92 Internal Service Self Insurance Fund 3,181,920.36 CIT Fund 53,561.79 CIT Fund-Restricted Capital Improvements CIT Fund-Restricted Flood Mitigation 156,418.65 Police Pension Fund 156,418.65 Fire Pension Fund 156,474.75 Unclaimed Monies Fund 285,487.71 Tax Collection Agency Fund 1,540,382.33 Cemetery Trust Fund 1,540,382.33 Cemetery Trust Fund 1,540,382.33 Guaranteed Deposits Special Assessments Sidewalks Fund Special Assessments Sidewalks Fund Special Assessments Sidewalks Fund Special Assessments Sidewalks Fund Projects 11,894.86 Special Assessments Storm Fund		-
920,967.05 Water Fund Restricted  2,216,687.29 Water Fund Projects  6,606,311.23 Sewer Fund  5,615,824.56 Sewer Fund Restricted  2,031,265.54 Sewer Fund Projects  62,818.08 Parking Fund  Parking Fund Projects  124,118.32 Swimming Pool Fund  Swimming Pool Fund Projects  124,118.32 Swimming Pool Fund Projects  124,118.32 Internal Service Central Stores Fund  712,162.55 Internal Service Workers Comp Fund  1,026,078.92 Internal Service Self Insurance Fund  3,181,920.36 CIT Fund  CIT Fund-Restricted Capital Improvements  CIT Fund-Restricted Flood Mitigation  156,418.65 Police Pension Fund  156,418.65 Fire Pension Fund  56,474.75 Unclaimed Monies Fund  285,487.71 Tax Collection Agency Fund  1,540,382.33 Cemetery Trust Fund  158,466.71 Private Trust Fund  38,875.71 Guaranteed Deposits  Special Assessments Pavements Fund  Special Assessments Sidewalks Fund Projects  11,894.86 Special Assessments Storm Fund		<del>-</del>
2,216,687.29 Water Fund Projects 6,606,311.23 Sewer Fund 5,615,824.56 Sewer Fund Restricted 2,031,265.54 Sewer Fund Projects 62,818.08 Parking Fund - Parking Fund Projects 124,118.32 Swimming Pool Fund Swimming Pool Fund Projects 124,118.32 Internal Service Central Stores Fund 712,162.55 Internal Service Workers Comp Fund 1,026,078.92 Internal Service Self Insurance Fund 3,181,920.36 CIT Fund 53,561.79 CIT Fund- Restricted Capital Improvements CIT Fund-Restricted Flood Mitigation 156,418.65 Police Pension Fund 156,418.65 Fire Pension Fund 56,474.75 Unclaimed Monies Fund 285,487.71 Tax Collection Agency Fund 1,540,382.33 Cemetery Trust Fund 158,466.71 Private Trust Fund 38,875.71 Guaranteed Deposits - Special Assessments Pavements Fund Special Assessments Sidewalks Fund Projects 11,894.86 Special Assessments Storm Fund		
5,615,824.56 Sewer Fund Restricted 2,031,265.54 Sewer Fund Projects 62,818.08 Parking Fund - Parking Fund Projects 124,118.32 Swimming Pool Fund Projects 29,254.64 Internal Service Central Stores Fund 712,162.55 Internal Service Workers Comp Fund 1,026,078.92 Internal Service Self Insurance Fund 3,181,920.36 CIT Fund 53,561.79 CIT Fund-Restricted Capital Improvements - CIT Fund-Restricted Flood Mitigation 156,418.65 Police Pension Fund 156,418.65 Fire Pension Fund 285,487.71 Tax Collection Agency Fund 1,540,382.33 Cemetery Trust Fund 158,466.71 Private Trust Fund 38,875.71 Guaranteed Deposits - Special Assessments Pavements Fund Special Assessments Sidewalks Fund Projects 11,894.86 Special Assessments Storm Fund	•	
5,615,824.56 Sewer Fund Restricted 2,031,265.54 Sewer Fund Projects 62,818.08 Parking Fund Parking Fund Projects 124,118.32 Swimming Pool Fund Swimming Pool Fund Projects 29,254.64 Internal Service Central Stores Fund 712,162.55 Internal Service Workers Comp Fund 1,026,078.92 Internal Service Self Insurance Fund 3,181,920.36 CIT Fund 53,561.79 CIT Fund-Restricted Capital Improvements CIT Fund-Restricted Flood Mitigation 156,418.65 Police Pension Fund 156,418.65 Fire Pension Fund 285,487.71 Tax Collection Agency Fund 1,540,382.33 Cemetery Trust Fund 1,540,382.33 Cemetery Trust Fund 38,875.71 Guaranteed Deposits Special Assessments Pavements Fund Special Assessments Sidewalks Fund Special Assessments Sidewalks Fund Special Assessments Sidewalks Fund Projects 11,894.86 Special Assessments Storm Fund		
2,031,265.54 Sewer Fund Projects 62,818.08 Parking Fund Parking Fund Projects 124,118.32 Swimming Pool Fund Swimming Pool Fund Projects 129,254.64 Internal Service Central Stores Fund 1,026,078.92 Internal Service Self Insurance Fund 3,181,920.36 CIT Fund 53,561.79 CIT Fund-Restricted Capital Improvements CIT Fund-Restricted Flood Mitigation 156,418.65 Police Pension Fund 156,418.65 Fire Pension Fund 56,474.75 Unclaimed Monies Fund 285,487.71 Tax Collection Agency Fund 1,540,382.33 Cemetery Trust Fund 1,540,382.33 Cemetery Trust Fund 38,875.71 Guaranteed Deposits Special Assessments Pavements Fund Special Assessments Sidewalks Fund Projects 11,894.86 Special Assessments Storm Fund		
62,818.08 Parking Fund Parking Fund Projects  124,118.32 Swimming Pool Fund Swimming Pool Fund Projects  29,254.64 Internal Service Central Stores Fund  1,026,078.92 Internal Service Self Insurance Fund  3,181,920.36 CIT Fund  53,561.79 CIT Fund-Restricted Capital Improvements CIT Fund-Restricted Flood Mitigation  156,418.65 Police Pension Fund  156,418.65 Fire Pension Fund  56,474.75 Unclaimed Monies Fund  285,487.71 Tax Collection Agency Fund  1,540,382.33 Cemetery Trust Fund  1,540,382.33 Cemetery Trust Fund  38,875.71 Guaranteed Deposits  Special Assessments Pavements Fund Special Assessments Sidewalks Fund Special Assessments Sidewalks Fund Projects  11,894.86 Special Assessments Storm Fund		
- Parking Fund Projects  124,118.32 Swimming Pool Fund - Swimming Pool Fund Projects  29,254.64 Internal Service Central Stores Fund  712,162.55 Internal Service Workers Comp Fund  1,026,078.92 Internal Service Self Insurance Fund  3,181,920.36 CIT Fund  53,561.79 CIT Fund- Restricted Capital Improvements - CIT Fund-Restricted Flood Mitigation  156,418.65 Police Pension Fund  156,474.75 Unclaimed Monies Fund  285,487.71 Tax Collection Agency Fund  1,540,382.33 Cemetery Trust Fund  158,466.71 Private Trust Fund  38,875.71 Guaranteed Deposits - Special Assessments Pavements Fund - Special Assessments Sidewalks Fund Special Assessments Sidewalks Fund Projects  11,894.86 Special Assessments Storm Fund		-
Swimming Pool Fund Swimming Pool Fund Projects  29,254.64 Internal Service Central Stores Fund  712,162.55 Internal Service Workers Comp Fund  1,026,078.92 Internal Service Self Insurance Fund  3,181,920.36 CIT Fund  53,561.79 CIT Fund- Restricted Capital Improvements  CIT Fund-Restricted Flood Mitigation  156,418.65 Police Pension Fund  156,418.65 Fire Pension Fund  56,474.75 Unclaimed Monies Fund  285,487.71 Tax Collection Agency Fund  1,540,382.33 Cemetery Trust Fund  158,466.71 Private Trust Fund  38,875.71 Guaranteed Deposits  Special Assessments Pavements Fund  - Special Assessments Sidewalks Fund  Special Assessments Sidewalks Fund Projects  11,894.86 Special Assessments Storm Fund	-	_
- Swimming Pool Fund Projects  29,254.64 Internal Service Central Stores Fund  712,162.55 Internal Service Workers Comp Fund  1,026,078.92 Internal Service Self Insurance Fund  3,181,920.36 CIT Fund  53,561.79 CIT Fund-Restricted Capital Improvements  - CIT Fund-Restricted Flood Mitigation  156,418.65 Police Pension Fund  156,418.65 Fire Pension Fund  56,474.75 Unclaimed Monies Fund  285,487.71 Tax Collection Agency Fund  1,540,382.33 Cemetery Trust Fund  158,466.71 Private Trust Fund  38,875.71 Guaranteed Deposits  - Special Assessments Pavements Fund  - Special Assessments Sidewalks Fund  Special Assessments Sidewalks Fund Projects  11,894.86 Special Assessments Storm Fund	124.118.32	
29,254.64 Internal Service Central Stores Fund 712,162.55 Internal Service Workers Comp Fund 1,026,078.92 Internal Service Self Insurance Fund 3,181,920.36 CIT Fund 53,561.79 CIT Fund-Restricted Capital Improvements  - CIT Fund-Restricted Flood Mitigation 156,418.65 Police Pension Fund 156,418.65 Fire Pension Fund 26,474.75 Unclaimed Monies Fund 285,487.71 Tax Collection Agency Fund 1,540,382.33 Cemetery Trust Fund 158,466.71 Private Trust Fund 38,875.71 Guaranteed Deposits  - Special Assessments Pavements Fund - Special Assessments Sidewalks Fund Special Assessments Sidewalks Fund Projects 11,894.86 Special Assessments Storm Fund	12 1,110.02	
712,162.55 Internal Service Workers Comp Fund 1,026,078.92 Internal Service Self Insurance Fund 3,181,920.36 CIT Fund 53,561.79 CIT Fund- Restricted Capital Improvements  - CIT Fund-Restricted Flood Mitigation 156,418.65 Police Pension Fund 156,418.65 Fire Pension Fund 56,474.75 Unclaimed Monies Fund 285,487.71 Tax Collection Agency Fund 1,540,382.33 Cemetery Trust Fund 158,466.71 Private Trust Fund 38,875.71 Guaranteed Deposits  - Special Assessments Pavements Fund - Special Assessments Sidewalks Fund Special Assessments Sidewalks Fund Projects 11,894.86 Special Assessments Storm Fund	29 254 64	
1,026,078.92 Internal Service Self Insurance Fund 3,181,920.36 CIT Fund 53,561.79 CIT Fund- Restricted Capital Improvements  - CIT Fund-Restricted Flood Mitigation 156,418.65 Police Pension Fund 156,418.65 Fire Pension Fund 56,474.75 Unclaimed Monies Fund 285,487.71 Tax Collection Agency Fund 1,540,382.33 Cemetery Trust Fund 158,466.71 Private Trust Fund 38,875.71 Guaranteed Deposits - Special Assessments Pavements Fund - Special Assessments Sidewalks Fund Special Assessments Sidewalks Fund Projects 11,894.86 Special Assessments Storm Fund	,	
3,181,920.36 CIT Fund 53,561.79 CIT Fund-Restricted Capital Improvements CIT Fund-Restricted Flood Mitigation 156,418.65 Police Pension Fund 156,418.65 Fire Pension Fund 56,474.75 Unclaimed Monies Fund 285,487.71 Tax Collection Agency Fund 1,540,382.33 Cemetery Trust Fund 158,466.71 Private Trust Fund 38,875.71 Guaranteed Deposits - Special Assessments Pavements Fund - Special Assessments Sidewalks Fund Special Assessments Sidewalks Fund Projects 11,894.86 Special Assessments Storm Fund		
53,561.79 CIT Fund- Restricted Capital Improvements  CIT Fund-Restricted Flood Mitigation  156,418.65 Police Pension Fund  156,418.65 Fire Pension Fund  56,474.75 Unclaimed Monies Fund  285,487.71 Tax Collection Agency Fund  1,540,382.33 Cemetery Trust Fund  158,466.71 Private Trust Fund  38,875.71 Guaranteed Deposits  - Special Assessments Pavements Fund  - Special Assessments Sidewalks Fund  Special Assessments Sidewalks Fund Projects  11,894.86 Special Assessments Storm Fund		
- CIT Fund-Restricted Flood Mitigation 156,418.65 Police Pension Fund 156,418.65 Fire Pension Fund 56,474.75 Unclaimed Monies Fund 285,487.71 Tax Collection Agency Fund 1,540,382.33 Cemetery Trust Fund 158,466.71 Private Trust Fund 38,875.71 Guaranteed Deposits - Special Assessments Pavements Fund - Special Assessments Sidewalks Fund Special Assessments Sidewalks Fund Projects 11,894.86 Special Assessments Storm Fund		
156,418.65 Police Pension Fund 156,418.65 Fire Pension Fund 56,474.75 Unclaimed Monies Fund 285,487.71 Tax Collection Agency Fund 1,540,382.33 Cemetery Trust Fund 158,466.71 Private Trust Fund 38,875.71 Guaranteed Deposits - Special Assessments Pavements Fund - Special Assessments Sidewalks Fund Special Assessments Sidewalks Fund Projects 11,894.86 Special Assessments Storm Fund	-	
156,418.65 Fire Pension Fund 56,474.75 Unclaimed Monies Fund 285,487.71 Tax Collection Agency Fund 1,540,382.33 Cemetery Trust Fund 158,466.71 Private Trust Fund 38,875.71 Guaranteed Deposits - Special Assessments Pavements Fund - Special Assessments Sidewalks Fund Special Assessments Sidewalks Fund Projects 11,894.86 Special Assessments Storm Fund	156 418 65	_
56,474.75 Unclaimed Monies Fund 285,487.71 Tax Collection Agency Fund 1,540,382.33 Cemetery Trust Fund 158,466.71 Private Trust Fund 38,875.71 Guaranteed Deposits - Special Assessments Pavements Fund - Special Assessments Sidewalks Fund Special Assessments Sidewalks Fund Projects 11,894.86 Special Assessments Storm Fund	•	
285,487.71 Tax Collection Agency Fund 1,540,382.33 Cemetery Trust Fund 158,466.71 Private Trust Fund 38,875.71 Guaranteed Deposits - Special Assessments Pavements Fund - Special Assessments Sidewalks Fund - Special Assessments Sidewalks Fund Projects 11,894.86 Special Assessments Storm Fund	*	
1,540,382.33 Cemetery Trust Fund 158,466.71 Private Trust Fund 38,875.71 Guaranteed Deposits - Special Assessments Pavements Fund - Special Assessments Sidewalks Fund - Special Assessments Sidewalks Fund Projects 11,894.86 Special Assessments Storm Fund	,	
158,466.71 Private Trust Fund 38,875.71 Guaranteed Deposits - Special Assessments Pavements Fund - Special Assessments Sidewalks Fund - Special Assessments Sidewalks Fund Projects 11,894.86 Special Assessments Storm Fund	•	= -
38,875.71 Guaranteed Deposits  - Special Assessments Pavements Fund - Special Assessments Sidewalks Fund - Special Assessments Sidewalks Fund Projects 11,894.86 Special Assessments Storm Fund		•
- Special Assessments Pavements Fund - Special Assessments Sidewalks Fund - Special Assessments Sidewalks Fund Projects 11,894.86 Special Assessments Storm Fund	-	
- Special Assessments Sidewalks Fund - Special Assessments Sidewalks Fund Projects 11,894.86 Special Assessments Storm Fund	30,073.71	-
- Special Assessments Sidewalks Fund Projects 11,894.86 Special Assessments Storm Fund	-	-
11,894.86 Special Assessments Storm Fund	-	•
	11 004 04	
ψυυ,υ54,700.01 TOTAL CASH & HIVESTRIERIS		<del>-</del>
	φ 00,032,700.01	TOTAL CASH & HIVESTIMENTS

# **City of Findlay City Planning Commission**

City Council Chambers, 1st floor of Municipal Building Thursday, May 13, 2021 – 9:00 AM

## **Minutes**

(Staff Report Comments from the meeting are incorporated into the minutes in lighter text. Actual minutes begin with the DISCUSSION Section for each item)

**MEMBERS PRESENT:** 

Mayor Christina Muryn

Rob Martin Jackie Schroeder Dan Clinger

STAFF ATTENDING:

Matt Cordonnier, HRPC Director

Judy Scrimshaw, Development Services Planner

Jacob Mercer, Planner

Jeremy Kalb, PE, City Engineer

**GUESTS:** 

Chris Rinehart, Ruthie Tong, Tom Hazelton, Brian Buck, Ed

Decker, Wesley Jefferies

#### **CALL TO ORDER**

#### ROLL CALL

The following members were present:

Mayor Christina Muryn Rob Martin Jackie Schroeder Dan Clinger

#### **SWEARING IN**

All those planning to give testimony were sworn in by Jacob Mercer.

#### APPROVAL OF MINUTES

Dan Clinger made a note that on page 2, for AV-01-2021, there was a typo that needed corrected. Dan Clinger made a motion to approve the minutes of the April 11, 2021 meeting. Jackie Schroeder seconded. Motion carried 4-0-0.

#### **NEW ITEMS**

1. ALLEY/STREET VACATION PETITION #AV-02-2021 filed by Findlay City Mission to vacate the first north/south alleyway, west of the railroad tracks between W. Main Cross Street and W. Front Street.

#### **CPC STAFF**

#### General Information

This request is to vacate the first north/south alleyway west of the railroad tracks between W. Main Cross Street and W. Front Street. On the east side of the alley is zoned C-3 Downtown Commercial. On the west side of the alley is zoned C-3 Downtown Commercial and R-3 Small Lot Residential. It is not within the 100-year flood plain. The City of Findlay Land Use Plan designates the area on the east as Downtown and Single Family Small Lot on the west.

The City Mission owns all the parcels on either side of the alleyway.

#### **Staff Analysis**

The applicant owns all the property that surrounds this portion of the right-of-way. They made the request to vacate so that they could combine all their parcels into one piece.

#### **Staff Recommendation**

CPC Staff recommends that FCPC recommend approval to Findlay City Council of ALLEY/STREET VACATION PETITION #AV-02-2021 vacate the first north/south alleyway, west of the railroad tracks between W. Main Cross Street and W. Front Street.

#### **ENGINEERING**

No Comment

#### FIRE PREVENTION

No comment

### RECOMMENDATION

Staff recommends that FCPC recommend approval to Findlay City Council of #AV-02-2021 to vacate the first north/south alleyway, west of the railroad tracks between W. Main Cross Street and W. Front Street.

#### DISCUSSION

Ruthie Tong attended and spoke on the project. They recently purchased 518 W. Main Cross Street and demolished the structure. They are working with a landscape architect to turn it into a greenspace. Since they own all the property on either side of the alleyway, they wanted to vacate the alley and combine everything into one parcel.

Mayor Muyrn brought up concerns from the neighbors about City Mission operations. Ms. Tong referenced that were working on fixing the issues. They had moved the freezer truck from the west side of the parking lot to behind the building. They are also working to ensure that there is not anyone sleeping in their side lot.

Dan Clinger wanted to clarify if there was any screening needed between the commercially zoned parcels and the adjacent residential properties. Ms. Tong said that they would extend a vinyl fence along the full length of the western parcel boundary to help screen.

#### **MOTION**

Dan Clinger made a motion to recommend approval of #AV-02-2021 to vacate the first north/south alleyway, west of the railroad tracks between W. Main Cross Street and W.

Front Street.

2<sup>nd</sup>: Jackie Schroeder

**<u>VOTE:</u>** Yay (4) Nay (0) Abstain (0)

2. ALLEY/STREET VACATION PETITION #AV-03-2021 filed by Casto Findlay 1, LLC, 250 Civic Center Drive, Suite 500, Columbus, Ohio, to vacate the first north/south alleyway west Londonderry Street and south of Tiffin Avenue.

#### **CPC STAFF**

#### **General Information**

This request is to vacate the first north/south alleyway west of Londonderry Drive, and south of Tiffin Avenue.

This alley has served as an entrance to a number of businesses along Tiffin Avenue. This has been referred to as Bright Avenue, but has also been noted as an extension of Winterhaven Avenue as well.

#### **Staff Analysis**

The applicant was in last month for a site plan approval for the lot on the northeast portion of the alley. The applicant has entered into a maintenance

#### **Staff Recommendation**

CPC Staff recommends that FCPC recommend approval to Findlay City Council of ALLEY/STREET VACATION PETITION #AV-02-2021 vacate the first north/south alleyway, west of the railroad tracks between W. Main Cross Street and W. Front Street..

#### ENGINEERING

No Comment

#### FIRE PREVENTION

No comment

#### RECOMMENDATION

Staff recommends that FCPC recommend approval to Findlay City Council of #AV-03-2021 to vacate the first north/south alleyway, west of the railroad tracks between W. Main Cross Street and W. Front Street.

#### **DISCUSSION**

Chris Rinehart was present on behalf of Turkey Hill. The property owners were in the final stages of creating a maintenance agreement.

Dan Clinger asked what the right-of-way width measured. Staff said that it was thirty feet and looked like an old street right-of-way. Mr. Clinger further asked what the maintenance agreement would look like. The back section would be owned entirely by the condominium association, with the church giving up its section of the vacation. The front will be maintained by Turkey Hill as it

will serve as one of the access points to their site.

Mr. Clinger asked if we needed a copy of the agreement before it went to City Council. Matt Cordonnier offered that these are private agreements, and that it would not be entirely necessary to have. Mr. Rinehart reiterated that if the agreement cannot be agreed, then they would not be following through with the vacation.

#### **MOTION**

Dan Clinger made a motion to recommend approval of the ALLEY/STREET VACATION PETITION #AV-03-2021 file to vacate the first north/south alleyway west Londonderry Street and south of Tiffin Avenue with the condition that the draft access agreement is submitted to the City.

2<sup>nd</sup>: Rob Martin

**<u>VOTE:</u>** Yay (4) Nay (0) Abstain (0)

3. PETITION FOR ZONING AMENDMENT #ZA-03-2021 filed by William Buck, 111 Joshua Road, McComb, Ohio, to rezone lots 6192-6194 of Madison Avenue from R-3 Small Lot Residential to C-1 Local Commercial.

#### **CPC STAFF**

#### **General Information**

This request is located on the north side of Madison Avenue, east of Bolton Street, and west of Morse Avenue. It is zoned R-3 Small Lot Residential. The parcel directly to the east is MH-Mobile Home. To the north and west, is R-3 Small Lot Residential. To the south is mostly C-2 General Commercial. It is not located within the 100-year flood plain. The City of Findlay Land Use Plan designates the area as Single-Family Small Lot.

#### **Parcel History**

According to the Auditor, these parcels have had the same owner for over 20 years. Currently, the lots are used as additional parking and day-to-day business needs for Decker's Hauling LLC at 501 Madison Avenue.

#### **Staff Analysis**

The site has been vacant. Tenants at 501 Madison Avenue have periodically parked vehicles and used the lots as part of their business operations. These parcels have always had residential zoning. During our most recent zoning map update last year, the parcels remained as R-3 Small Lot Residential.

501 Madison Avenue was located in the Trenton Avenue Overlay District when it existed; however, the parcels for review today were not. Madison Avenue historically had been the dividing line between commercial activity and the residential neighborhoods to the north.

The applicant indicated on their application that the reason they were requesting the change in zoning was to allow for the use of a parking lot for 501 Madison Avenue. The change in zoning alone, however, would not be sufficient to bringing the current use of the site into compliance. If

the applicant wishes to use the site as a parking lot for the business, they would need to submit a site plan to Planning Commission to ensure that it becomes paved, and meets all standards regarding site design, drainage, and screening requirements.

Staff has concerns whether a parking lot or other C-1 uses would be appropriate for the neighborhood.

#### **ENGINEERING**

No Comment

### **FIRE PREVENTION**

No Comment

#### **DISCUSSION**

Ed Decker, owner of Decker Hauling LLC, is the tenant at 501 Madison Avenue, and was there on behalf of the request. Mr. Decker said that the owner, Bill Buck, had said that the lots had always been used for parking. He noted that he had gotten a few parking tickets one weekend because one of the vehicles had been parked over the sidewalk at 501 Madison Avnenue. His business really needed to be able to use the parking on the opposite side of the street to avoid this issue in the future.

Mayor Muyrn asked if the Mr. Buck, had planned on paving a parking area on the lot. Mr. Decker said that he even offered Mr. Buck to have it paved, because the business will not be able to operate at the location without additional parking.

Mr. Decker said that the sidewalk for the lots also has become an issue with flooding. It makes it a maintenance issue every time it rains because of debris and mud gets onto the sidewalk.

Mr. Clinger asked how Mr. Decker accessed the lot behind the building at 501 Madison Avenue. Mr. Decker noted that there are garage doors on both ends of the building, so they can open them both to drive to the back. Unfortunately, some of the vehicles are so large that they cannot fit multiple vehicles back there.

Mr. Clinger asked how many vehicles Mr. Decker had on site. Mr. Decker confirmed he had two trailers, a black truck, a forty-foot trailer, a horse trailer, and another thirty-six-foot trailer. The horse trailer, however, is normally behind the building at 501 Madison.

Matt Cordonnier asked how large of a parking lot did Mr. Decker plan to build if they were granted the variance. He said that they would probably pave the gravel area, as it existed today. Mr. Cordonnier then asked if they could live with a solution where they could make just the central parcel commercial, while keeping the outside two lots residential. This would limit the amount of area that was zoned commercial and be restrictive to any future redevelopments of the site.

Brian Buck, Bill Buck's son, attended on behalf of the application too. He said his grandfather, who owned Buck Excavating, used the middle lot for the semi-truck parking. He also restated that they were under the impression it was commercial since it was taxed commercial. They had been

confused why they did not get a postcard during the zoning map update, but realized since that there had not been a zoning change.

Mr. Cordonnier reaffirmed that as a staff, he preferred the idea of only having one of the three lots be allowed to rezone to commercial. Jeremy Kalb reiterated that there should be a detention plan submitted for any parking area for the site. Mayor Muyrn said she wanted to table the application to allow the applicant to work through the drainage plan. Mr. Clinger also suggested that they should try to make the eastern lot the parking area. This would allow the western two parcels remain residential, and be more attractive to being redeveloped as residential in the future.

#### **MOTION**

Mayor Muyrn made a motion to table PETITION FOR ZONING AMENDMENT #ZA-03-2021 filed by William Buck, 111 Joshua Road, McComb, Ohio, to rezone lots 6192-6194 of Madison Avenue from R-3 Small Lot Residential to C-1 Local Commercial.

2nd: Rob Martin

**<u>VOTE:</u>** Yay (4) Nay (0) Abstain (0)

4. APPLICATION FOR CONDITIONAL USE #CU-04-2021 filed by Michael Dudash, 1625 S. Main Street, Findlay, to create a bed & breakfast at 1625 S. Main Street.

#### **CPC STAFF**

#### **General Information**

This request is located on the east side of Main Street, north of Fairlawn Place, south of 7<sup>th</sup> Street. It is zoned R-2 Medium Lot Residential. The surrounding neighborhood is entirely R-2 Single-Family. It is not located within the 100-year flood plain. The City of Findlay Land Use Plan designates the area as Single Family Medium Lot. Staff has no record of any duplexes in the neighborhood.

#### **Parcel History**

This has been a single-family residential home. The applicant, Mr. Dudash, purchased the home in February 2021.

#### **Staff Analysis**

The applicant would like to list the home as an Airbnb. The applicant lives in the home, but would have the additional two rooms available for rental. A bedroom would meet the definition of a living unit for a bed & breakfast. The total living space in the home is 2,212 square feet, which is above the minimum 1,500 square feet for a two-story residential home.

The compatibility with the surrounding neighborhood and the availability of usable parking are staff's main concerns about the proposed use. At the widest point, the driveway is only 9.5 feet wide, so getting cars in and out of the site would be an issue. The code requires two parking spots for a dwelling in the R-2 Medium Lot Residential district. The bed & breakfast requirements also state that there must be one parking space per living unit. This means that the site would need to provide four (4) total parking spaces. The driveway width makes this unfeasible. This would not allow cars to maneuver in and out of the site as needed.

#### **Staff Recommendation**

CPC Staff recommends denial of APPLICATION FOR CONDITIONAL USE #CU-04-2021 filed by Michael Dudash, 1625 S. Main Street, Findlay, to create a bed & breakfast at 1625 S. Main Street due to the parking layout.

#### **ENGINEERING**

No Comment

#### FIRE PREVENTION

No Comment

#### RECOMMENDATION

CPC Staff recommends denial of APPLICATION FOR CONDITIONAL USE #CU-04-2021 filed by Michael Dudash, 1625 S. Main Street, Findlay, to create a bed & breakfast at 1625 S. Main Street due to the parking layout.

#### **DISCUSSION**

Barry Cohen, located at 1628 S. Main Street, spoke in opposition of the project. He was afraid that allowing this request would change the nature of the neighborhood away from its' residential nature. He was afraid that they would start to put up signage for the business. Mr. Cordonnier noted that they would not be able to put up signage, if it were to be approved.

Mayor Muyrn noted that it is a small property in a smaller lot residential area. This type of business would not fit the nature of the neighborhood. Mr. Clinger agreed and that the facts provided did not offer a compelling argument to get approval.

Matt Cordonnier reiterated that the parking is an issue because they do not have usable parking. They could fit cars single stack, but getting cars out would be unworkable.

#### MOTION

Mayor Muyrn made a motion to deny APPLICATION FOR CONDITIONAL USE #CU-04-2021 filed by Michael Dudash to create a bed & breakfast at 1625 S. Main Street due to the parking layout.

2<sup>nd</sup>: Rob Martin

**VOTE:** Yay (4) Nay (0) Abstain (0)

5. APPLICATION FOR CONDITIONAL USE #CU-05-2021 filed by Hazelton Brother's LLC, to open a bar/grille restaurant at 335 Walnut Street.

#### **CPC STAFF**

#### **General Information**

This request is located on the south side of Walnut Street, and east of Factory Street. It is zoned C-1 Local Commercial. To the east, there is a parcel of C-2 commercial, with a mix of R-3 Small Lot Residential and C-1 Local Commercial. To the north is a mix of C-2 General

Commercial and I-1 Light Industrial. To the south is R-3 Small Lot Residential. To the west is a mix of R-3 Small Lot Residential and C-1 Local Commercial. It is not located within the 100-year flood plain. The City of Findlay Land Use Plan designates the area as Single-Family Small Lot.

#### Parcel History

Previously, the site was the location of the Walnut Saloon.

#### Staff Analysis

The applicant is looking to reopen a bar/grille restaurant at the location. The Walnut Saloon had operated on the site as a non-conforming use. The use has been discontinued for just over two years. To re-open a restaurant on the site, they are seeking the conditional use.

The building is 2,240 square feet, which is under the maximum 2,500 square feet for a bar/grille conditional use. The outdoor patio is enclosed by a privacy fence, and is beyond the minimum seventy-five feet (75°) distance from the residential district to the south.

If approved, the applicant understands that if there are legitimate complaints regarding the operation that the permit can be revoked.

#### Staff Recommendation

CPC Staff recommends approval of APPLICATION FOR CONDITIONAL USE #CU-05-2021 filed by Hazelton Brother's LLC, to open a bar/grille restaurant at 335 Walnut Street.

#### **ENGINEERING**

No Comment

#### FIRE PREVENTION

Applicant should ensure proper permitting is filed with Wood County Building Department.

#### RECOMMENDATION

CPC Staff recommends approval of APPLICATION FOR CONDITIONAL USE #CU-05-2021 filed by Hazelton Brother's LLC, to open a bar/grille restaurant at 335 Walnut Street.

#### DISCUSSION

Tommy Hazelton attended to represent the case. He said that he and his brother acquired the building in March. They are working to upgrade the inside of the restaurant in hopes of re-opening. At some point, they would like to put in a backyard patio and fencing that in properly.

Matt Cordonnier asked where they would be looking to expand. Mr. Hazelton said that they were looking to put the patio along the east side of the building. Mr. Clinger said that it looked tight and that the railroad right-of-way would be a limiting factor.

Mr. Clinger asked what the parking requirement was for the site. Judy Scrimshaw noted they only needed six spaces, and they currently have thirty-two. Matt Cordonnier noted that the excess of parking was a factor in staff feeling comfortable with recommending approval.

Mr. Clinger asked if the building was ADA compliant. Mr. Hazelton noted that they would work with Wood County for the interior renovations. Mr. Clinger offered that they would probably need to bring it up to compliance as part of the renovations.

Mr. Clinger asked staff if the applicant needed to submit a parking plan and a landscaping plan. Matt Cordonnier said that Erik Atkins would need to weigh-in. When they are not changing the use of the building, we typically do not require a landscaping plan.

Mr. Clinger asked what kind of building was to the west. Mr. Hazelton said it was a small office, with a quad apartment building in the back.

#### **MOTION**

Mayor Muyrn made a motion to approve APPLICATION FOR CONDITIONAL USE #CU-05-2021 filed by Hazelton Brother's LLC, to open a bar/grille restaurant at 335 Walnut Street.

2<sup>nd</sup>: Rob Martin

**<u>VOTE:</u>** Yay (4) Nay (0) Abstain (0)

# 6. APPLICATION FOR CONDITIONAL USE #CU-06-2021 filed by TuckRein LLC, to operate a duplex at 114 W. Lincoln Street.

#### **CPC STAFF**

#### **General Information**

This request is located on the north side of W. Lincoln Street, east of Cory Street, and west of S. Main Street. It is zoned C-3 Downtown Commercial. C-3 Downtown Commercial mostly surrounds the parcel, but there is R-3 Small Lot Residential to the southwest. It is not located within the 100-year flood plain. The City of Findlay Land Use Plan designates the area as Downtown.

#### **Parcel History**

This location has been a duplex for a number of years.

#### **Staff Analysis**

This duplex has been in operation a number of years. The applicant needs the conditional use to comply with the zoning regulations.

In the C-3 District, there are no parking requirements. This site does have a one-car garage and a parking area next to it. As stated in the zoning code, "Residential in all other areas (not located on Main Street) zoned C-3 shall be evaluated for appropriateness at the discretion of the City Planning Commission.

If approved, the applicant understands that if there are legitimate complaints regarding the operation that the permit can be revoked.

#### **Staff Recommendation**

CPC Staff recommends approval of APPLICATION FOR CONDITIONAL USE #CU-06-2021 to operate a duplex at 114 W. Lincoln Street.

#### **ENGINEERING**

No Comment

#### FIRE PREVENTION

No Comment

#### RECOMMENDATION

CPC Staff recommends approval of APPLICATION FOR CONDITIONAL USE #CU-06-2021 to operate a duplex at 114 W. Lincoln Street.

#### **DISCUSSION**

Mayor Muyrn acknowledged that she would need to abstain from voting due to her previous connection as owner of the duplex.

Mr. Clinger asked if the purpose was only to bring it into compliance to provide flexibility down the line. Mayor Muyrn remarked that this property did not have its zoning changed in the map update, so it still was not compliant. The goal is to bring the outstanding duplexes into compliance at a later meeting, if they can meet the parking standard. In this case, the applicant wanted to address the issue sooner than later.

#### **MOTION**

VOTE:

Mayor

Dan Clinger made a motion to approve the APPLICATION FOR CONDITIONAL USE #CU-06-2021 to operate a duplex at 114 W. Lincoln Street.

2<sup>nd</sup>: Jackie Schroeder

Yay (3) Nay (0) Abstain (1)

<u>ADJOURNMENT</u>	
Christina Muryn	Rob Martin

Service Director



# ENGINEERING DEPARTMENT

JEREMY D. KALB, PE CITY ENGINEER

Honorable City Council Findlay, OH 45840

June 8, 2021

RE: Project No. 35611900 CSO 8004 Flap Gate Rehab

Dear Council Members.

In 2018 the Engineering Department put together a project to install flap gates on four combined sewer overflows throughout the City of Findlay. Recently it has been brought to our attention, from the Sewer Department, that the flap gate on CSO 8004 has been ripped off of the existing concrete headwall due to the deterioration of the concrete.

The Engineering Department contacted the contractor that installed the flap gate to see what can be done at the CSO to allow us to install a new flap gate. After communicating with the contractor and the flap gate manufacturer, it was determined that a new flap gate can be installed with the addition of carbon steel. We believe this new design will work considering the condition of the existing headwall and the head pressures that are experienced at the CSO. With the quote we received from the original contractor we are needing \$30,000 of Sewer Funds to cover the cost of the installation of the new flap gate at CSO 8004.

By copy of this letter, the Law Director is requested to prepare the necessary legislation to appropriate and transfer funds as follows:

FROM: Sewer Fund \$ 30,000

TO: 35611900 CSO 8004 Flap Gate Rehab \$ 30,000

If you have any questions, please feel free to contact me.

Sincerely,

Jeremy Kalb City Engineer

pc: Don Rasmussen, Law Director

Jim Staschiak II, Auditor



# **AUDITOR'S OFFICE**

318 Dorney Plaza, Room 313 Findlay, OH 45840-3346 Telephone: 419-424-7101 • Fax: 419-424-7866

www.findlayohio.com

JIM STASCHIAK II
CITY AUDITOR

June 9, 2021

The Honorable Council Findlay, Ohio

It is respectfully requested this letter be read into the record of the 06/15/21 Council Meeting.

SUBJECT: Revenue Estimates for fiscal year 2021

Dear Council Members,

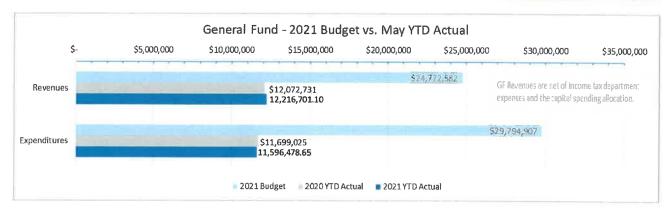
This letter is to inform you I will be providing the Estimated Revenues for the next fiscal year in your Council packet for your meeting on 7/6/21. This is the first step required under Ohio budgetary law and the figures are a best estimate of what is expected in revenues over the next eighteen months.

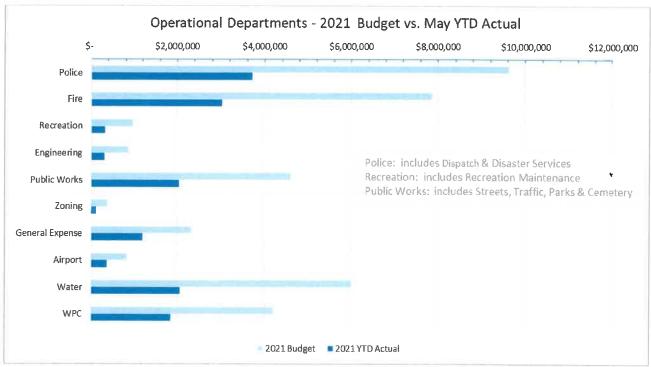
In order to meet the statutory requirements for the distribution of the local government money, this document should be accepted by council at the July 6th meeting, so it can then be filed with the County Auditor by no later than July 20th. A motion for acceptance of the revenue estimates will be needed during your meeting on July 6th.

By copy of this letter, I have asked Ms. DeVore the Council Clerk to schedule a public hearing for that night before your meeting, notice of which must be published 10 days before the hearing, during which period two copies will be available for public inspection in my office.

Respectfully submitted,

Jim Staschiak II City Auditor





General Fund Revenues & Expenditures	
Prior Year Ending Cash Balance 12/31/20	\$ 16,657,732
Revenues YTD May	\$ 12,216,701
Operational Expenditures YTD May	\$ 11,596,479





Findlay City Council
Planning & Zoning Committee
Meeting Date: June 10, 2021

	Committee Members:		Staff:	
	Grant Russel, at large – committee Chair		Eric Adkins, Zoning Supervisor	
3	Dennis Hellmann, Ward 2	Q	Matt Cordonnier, HRPC Director	
Z	Tom Shindledecker, at-large		Don Rasmussen, Law Director	
7	Jim Slough, Ward 4	, $\square$	Judy Scrimshaw, HRPC	
	Beth Warnecke, Ward 3	DBV	Jeremy Ķalb, City Engineer	
Mee	ting Start Time: 12 of	V	Jacob Merch. Guests:	
Mee	ting End Time: 12 %		None.	
	Agenda:			

Call to Order

<u>Roll Call</u>

#### New Items

1. Wilson Street vacation

2. Madison Avenue rezone tabled

**Adjournment** 

Dennis Hellmann

# **COMMITTEE REPORT**

# THE CITY COUNCIL OF THE CITY OF FINDLAY, OHIO

The **PLANNING & ZONING COMMITTEE** to whom was referred a request from Florence Wells to vacate the northern most 3.3705 feet of the first north/south alleyway east of Wilson Street.

We recommend

to approve the requests	of Morence Wells
PUBLIC HEARING:	
Aye Nay Grant Russel, Chairman  Aye Nay Dennis Hellmann	
Aye Nay Fom Shindledecker	PLANNING & ZONING COMMITTEE  LEGISLATION:
Aye Nay James Slough	DATED: June 10, 2021
☐ Aye ☐ Nay Beth Warnecke	

### **COMMITTEE REPORT**

# THE CITY COUNCIL OF THE CITY OF FINDLAY, OHIO

The **PLANNING & ZONING COMMITTEE** to whom was referred a request from Brian Buck on behalf of his father William Buck to rezone Madison Avenue Lot 6192, 6193, 6194 from R3 Single Family High Density to C1 Local Commercial District. This request was previously discussed during the May 13, 2021 PLANNING & ZONING COMMMITTEE meeting where it was tabled.

We recon	nmend <b>Demain</b> s	stables.
PUBLIC I	HEARING:	
☐ Aye ☐ Nay	Grant Russel, Chairman	_
☐ Aye ☐ Nay	Dennis Hellmann	PLANNING & ZONING COMMITTEE
☐ Aye ☐ Nay Î	Tom Shindledecker	LEGISLATION:
		DATED: June 10, 2021
☐ Aye ☐ Nay Î	James Slough	_
☐ Ave ☐ Nav	Beth Warnecke	

### FINDLAY CITY COUNCIL CARRY-OVER LEGISLATION JUNE 15, 2021

ORDINANCE NO. 2021-045 (Bright Ave vacation) requires three (3) readings

AN ORDINANCE VACATING A CERTAIN PORTION OF A CERTAIN ALLEY (HEREINAFTER REFERED TO AS THE BRIGHT AVENUE VACATION) IN THE CITY OF FINDLAY, OHIO.

ORDINANCE NO. 2021-046 (W Main Cross St vacation – City Mission) requires three (3) readings

AN ORDINANCE VACATING A CERTAIN PORTION OF A CERTAIN ALLEY (HEREINAFTER REFERED TO AS THE WEST MAIN CROSS STREET VACATION) IN THE CITY OF FINDLAY, OHIO.

ORDINANCE NO. 2021-051 (continue Workers Compensation programs) requires three (3) readings

AN ORDINANCE AUTHORIZING THE MAYOR OF THE CITY OF FINDLAY, OHIO TO ENROLL THE CITY OF FINDLAY IN THE BUREAU OF WORKER'S COMPENSATION (BWC) GROUP RETROSPECTIVE RATING PLAN, AND DECLARING AN EMERGENCY.

# City of Findlay Office of the Director of Law

318 Dorney Plaza, Room 310 Findlay, OH 45840 Telephone: 419-429-7338 • Fax: 419-424-7245

> Donald J. Rasmussen Director of Law

JUNE 15, 2021

THE FOLLOWING IS THE NEW LEGISLATION TO BE PRESENTED TO THE CITY COUNCIL OF THE CITY OF FINDLAY, OHIO, AT THE TUESDAY, JUNE 15, 2021 MEETING.

#### **RESOLUTIONS**

014-2021

A RESOLUTION APPROVING THE EXPENDITURES MADE BY THE AUDITORS OFFICE ON THE ATTACHED LIST OF VOUCHERS WHICH EITHER EXCEED THE PURCHASE ORDER OR WERE INCURRED WITHOUT A PURCHASE ORDER EXCEEDING THE STATUTORY LIMIT OF THREE THOUSAND DOLLARS (\$3000.00) ALL IN ACCORDANCE WITH OHIO REVISED CODE 5705.41(D).

# **ORDINANCES**

ORDINANOL	
2021-053	AN ORDINANCE AUTHORIZING THE SERVICE-SAFETY DIRECTOR OF THE CITY OF
	FINDLAY, OHIO TO EXECUTE THE NECESSARY GRANT APPLICATION(S) TO RECEIVE
	GRANT FUNDS FROM THE FEDERAL AVIATION ADMINISTRATION FOR THEIR AIRPORT
	IMPROVEMENT PROGRAM GRANT, APPROPRIATING FUNDS, AND DECLARING AN
	EMERGENCY.
2021-054	AN ORDINANCE APPROPRIATING AND TRANSFERRING FUNDS, AND DECLARING AN
	EMERGENCY.

2021-056

2021-055

EMERGENCY.

AN ORDINANCE VACATING A CERTAIN PORTION OF A CERTAIN STREET (HEREINAFTER REFERED TO AS THE WILSON STREET VACATION) IN THE CITY OF FINDLAY, OHIO.

AN ORDINANCE APPROPRIATING AND TRANSFERRING FUNDS, AND DECLARING AN

### RESOLUTION NO. 014-2021

A RESOLUTION APPROVING THE EXPENDITURES MADE BY THE AUDITORS OFFICE ON THE ATTACHED LIST OF VOUCHERS WHICH EITHER EXCEED THE PURCHASE ORDER OR WERE INCURRED WITHOUT A PURCHASE ORDER EXCEEDING THE STATUTORY LIMIT OF THREE THOUSAND DOLLARS (\$3000.00) ALL IN ACCORDANCE WITH OHIO REVISED CODE 5705.41(D).

WHEREAS, Ohio Revised Code 5705.41(D) provides that if expenditures are incurred by a municipality without a purchase order, within thirty (30) days, the municipality must approve said expenditures.

NOW, THEREFORE, BE IT RESOLVED by the Council of the City of Findlay, State of Ohio:

SECTION 1: That the expenditures set forth on the attached list identified as "Exhibit A" which are identified by the appropriate voucher on previously appropriated funds be and the same are hereby approved, all in accordance with Ohio Revised Code 5705.41(D)

SECTION 2: This Resolution shall take effect and be in force from and after the earliest period provided by law.

		PRESIDENT OF COUNCIL
		MAYOR
PASSED		
ATTEST	CLERK OF COUNCIL	
APPROVED		

VENDOR	VOUCHER	ACCOUNT	DEPARTMENT NAME	AMOUNT	REASON FOR EXPENSE	WHY
P & R COMMUNICATIONS SERVICE INC	227069	31983000-551400-57027	GENERAL PROJECT FUND - VHF RADIO	3,347.50	AIR FIBER LINK RADIOS AT THE NORTH WATER TOWER AND DISPATCH TOWER WERE FOUND TO BE BAD AFTER TURNING ON THE SYSTEM.	THIS IS THE SAME EXPENSE FROM THE LAST COUNCIL MEETING (6/1/2021) THAT A RESOLUTION WAS MADE AND WAS LATER DISCOVERED BY THE AUDITOR'S OFFICE THAT THE CITY'S ENGINEERING DEPARTMENT VOUCHERED THE EXPENSE OUT OF THE INCORRECT PROJECT.

AN ORDINANCE AUTHORIZING THE SERVICE-SAFETY DIRECTOR OF THE CITY OF FINDLAY, OHIO TO EXECUTE THE NECESSARY GRANT APPLICATION(S) TO RECEIVE GRANT FUNDS FROM THE FEDERAL AVIATION ADMINISTRATION FOR THEIR AIRPORT IMPROVEMENT PROGRAM GRANT, APPROPRIATING FUNDS, AND DECLARING AN EMERGENCY.

WHEREAS, the City is in the process of securing a grant from the Federal Aviation Administration Airport Improvement Grant in the estimated amount of eighty-nine thousand forty-six dollars and no cents (\$89,046.00), and;

WHEREAS, said grant along with the City's matching share of zero percent (0%) will be used for all of the design cost associated with the North Apron Rehab Project No. 35210500.

NOW, THEREFORE, BE IT ORDAINED by the Council of the City of Findlay, State of Ohio, two-thirds (2/3) of all members elected thereto concurring:

SECTION 1: That the Service-Safety Director of the City of Findlay, Ohio be and he is hereby authorized to sign the necessary grant applicants, agreements, and other necessary documents for the aforementioned grant from the Federal Aviation Administration.

SECTION 2: That the following sums be and the same are hereby appropriated:

FROM: FAA AIP-30 Grant \$89,046,00

TO: Airport North Apron Rehab (AIP-30), *Project No. 35210500* \$89,046,00

SECTION 3: This Ordinance is hereby declared to be an emergency measure necessary for the immediate preservation of the public peace, health and safety of the inhabitants of the City of Findlay, Ohio, and for the further reason it is immediately necessary to appropriate said funds so that reimbursement funds received from the FAA AIP-30 grant may be utilized within the City of Findlay Airport.

WHEREFORE, this Ordinance shall take effect and be in force from and after its passage and approval by the Mayor.

	PRESIDENT OF COUNCIL
PASSED	MAYOR
ATTESTCLERK OF COUNCIL	
APPROVED	

AN ORDINANCE APPROPRIATING AND TRANSFERRING FUNDS, AND DECLARING AN EMERGENCY.

BE IT ORDAINED by the Council of the City of Findlay, State of Ohio, two-thirds (2/3) of all members elected thereto concurring:

SECTION 1: That the following sums be and the same are hereby appropriated and transferred:

FROM: Water Fund \$ 135,000.00

TO: East & E. Main Cross Waterline #35711300 \$ 135,000.00

SECTION 2: This Ordinance is hereby declared to be an emergency measure necessary for the immediate preservation of the public peace, health and safety of the inhabitants of the City of Findlay, Ohio, and for the further reason it is immediately necessary to appropriate and transfer said funds so that the aforementioned project may proceed,

WHEREFORE, this Ordinance shall take effect and be in force from and after its passage and approval by the Mayor.

	PRESIDENT OF COUNCIL
	MAYOR
PASSED	
ATTEST	
CLERK OF COUNCIL	
APPROVED	

AN ORDINANCE APPROPRIATING AND TRANSFERRING FUNDS, AND DECLARING AN EMERGENCY.

BE IT ORDAINED by the Council of the City of Findlay, State of Ohio, two-thirds (2/3) of all members elected thereto concurring:

SECTION 1: That the following sums be and the same are hereby appropriated and transferred:

FROM: Sewer Fund \$30,000.00

TO: CSO 8004 Flap Gate Rehab #35611900 \$ 30,000.00

SECTION 2: This Ordinance is hereby declared to be an emergency measure necessary for the immediate preservation of the public peace, health and safety of the inhabitants of the City of Findlay, Ohio, and for the further reason it is immediately necessary to appropriate and transfer said funds so that the aforementioned project may proceed,

WHEREFORE, this Ordinance shall take effect and be in force from and after its passage and approval by the Mayor.

		PRESIDENT OF COUNCIL
		MAYOR MAYOR
PASSED	<del>,</del> ;	
ATTEST	CLERK OF COUNCIL	
APPROVED		

AN ORDINANCE VACATING A CERTAIN PORTION OF A CERTAIN STREET (HEREINAFTER REFERED TO AS THE WILSON STREET VACATION) IN THE CITY OF FINDLAY, OHIO.

WHEREAS, a petition has been presented to Council requesting that a portion of street to be vacated as set forth herein, and;

WHEREAS, Council upon approval and recommendation of such vacation by the Planning Commission of the City of Findlay, Ohio, is satisfied that it will not be detrimental to the general interest and ought to be made.

NOW, THEREFORE, BE IT ORDAINED by the Council of the City of Findlay, State of Ohio:

SECTION 1: That the following described street be and the same is hereby vacated:

Situated in the City of Findlay, County of Hancock and State of Ohio:

The northern most 3.3705 feet of the first north/south alleyway east of Wilson Street in the City of Findlay, Ohio.

SECTION 2: That the aforesaid vacation is hereby made subject to the preservation of the public utilities right-of-way, in accordance with the provisions of Ohio Revised Code Section 723.041 including an easement is reserved for all sanitary and/or storm sewer lines in said vacated right-of-way.

SECTION 3: That this Ordinance shall be in full force and effect from and after the earliest period provided by law.

	PRESIDENT OF COUNCIL
PASSED	
ATTESTCLERK OF COUNCIL	
APPROVED	